

Summary of Key Listing and Sales Metrics

A summary of the key metrics selected to be included in the report. MLS sources where licensed.

Key Metrics	Mar 2020	Mar 2019	+ / -	YTD 2020	YTD 2019	+ / -	
Listing Activity Charts Metrics							
New Listing Count	24	36	-33.3%	84	124	-32.3%	
New Listing Volume	\$8,457,550	\$15,354,650	-44.9%	\$39,686,100	\$52,349,330	-24.2%	
Active Listing Count	164	271	-39.5%	NA	N/A		
Active Listing Volume	\$114,976,100	\$138,205,319	-16.8%	NA	N/A		
Average Listing Price	\$701,074	\$509,983	+37.5%	\$679,015	\$502,891	+35%	
Median Listing Price	\$349,000	\$319,000	+9.4%	\$340,387	\$313,199	+8.7%	
Median Daysin RPR	190.5	194	-1.8%	186.57	190.57	-2.1%	
Months of Inventory	7.8	15.9	-51%	9.3	11.7	-20.6%	
Absorption Rate	12.8%	6.27%	+6.5%	10.8%	8.58%	+2.2%	
Sales Activity Charts Metrics							
New Pending Sales Count	42	43	-2.3%	117	89	+31.5%	
New Pending Sales Volume	\$14,868,300	\$16,306,250	-8.8%	\$51,130,900	\$36,068,750	+41.8%	
Pending Sales Count	59	45	+31.1%	N/A	N/A		
Pending Sales Volume	\$24,927,800	\$18,241,150	+36.7%	N/A	N/A		
Closed Sales Count	27	23	+17.4%	64	62	+3.2%	
Closed Sales Volume	\$13,137,400	\$9,135,750	+43.8%	\$26,788,600	\$24,168,800	+10.8%	
Average Sales Price	\$486,570	\$397,207	+22.5%	\$418,572	\$389,819	+7.4%	
Median Sales Price	\$255,000	\$328,500	-22.4%	\$256,328	\$322,782	-20.6%	

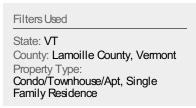


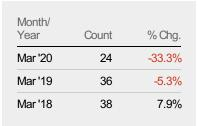


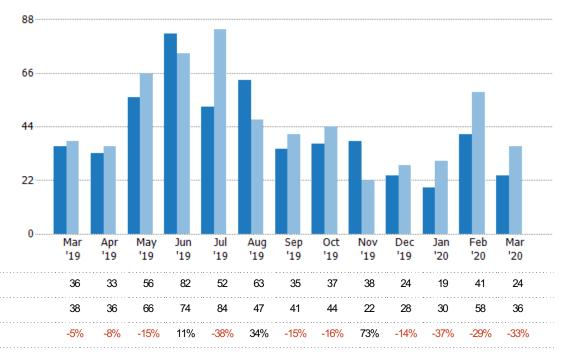


New Listings

The number of new residential listings that were added each month.







New Listing Volume

Percent Change from Prior Year

Current Year

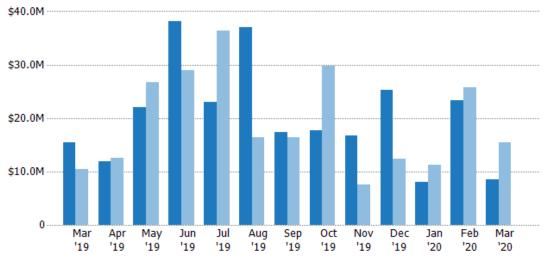
Prior Year

The sum of the listing price of residential listings that were added each month.

Filters Used

State: VT
County: Lamoille County, Vermont
Property Type:
Condo/Townhouse/Apt, Single
Family Residence

Month/ Year	Volume	% Chg.
Mar '20	\$8.46M	-44.9%
Mar '19	\$15.4M	47.1%
Mar '18	\$10.4M	5%



 Current Year
 \$15.4M \$11.9M \$22.1M \$38.2M \$22.9M \$37M \$17.3M \$17.7M \$16.8M \$25.3M \$7.98M \$23.2M \$8.46M

 Prior Year
 \$10.4M \$12.6M \$26.7M \$28.9M \$36.3M \$16.4M \$16.4M \$29.8M \$7.55M \$12.3M \$11.3M \$25.7M \$15.4M

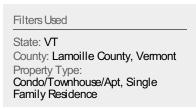
 Percent Change from Prior Year
 47% -5% -17% 32% -37% 125% 5% -41% 122% 105% -29% -10% -45%

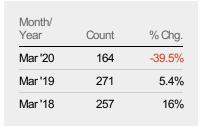




Active Listings

The number of active residential listings at the end of each month.







Active Listing Volume

Percent Change from Prior Year

Current Year

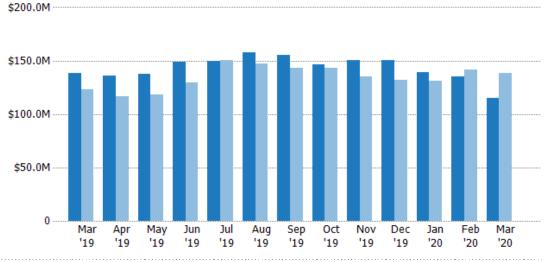
Prior Year

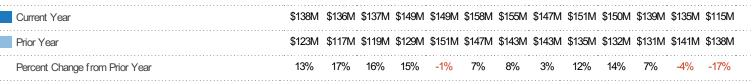
The sum of the listing price of active residential listings at the end of each month.

Filters Used

State: VT
County: Lamoille County, Vermont
Property Type:
Condo/Townhouse/Apt, Single
Family Residence

Month/ Year	Volume	% Chg.
Mar '20	\$115M	-16.8%
Mar '19	\$138M	12.6%
Mar '18	\$123M	-3%



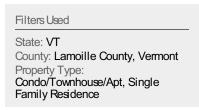




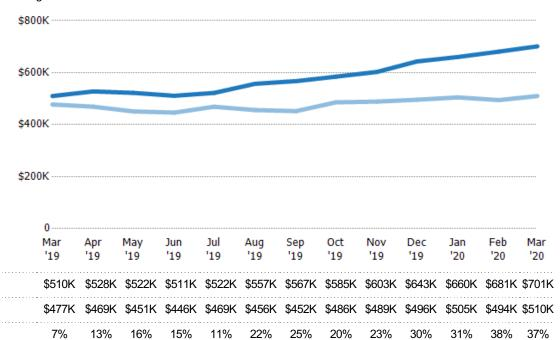


Average Listing Price

The average listing price of active residential listings at the end of each month.



Price	% Chg.
\$701K	37.5%
\$510K	6.8%
\$477K	-16.3%
	\$701K \$510K



Median Listing Price

Percent Change from Prior Year

Current Year

Prior Year

The median listing price of active residential listings at the end of each month.

\$400K

Filters Used
State: VT County: Lamoille County, Vermont
Property Type: Condo/Townhouse/Apt, Single Family Residence

Month/ Year	Price	% Chg.
Mar '20	\$349K	9.4%
Mar '19	\$319K	-1.8%
Mar '18	\$325K	-26.3%

Percent Change from Prior Year

\$30	0K												
\$20	0K												
\$10	0K												
7													
,	0												
	0 Mar '19	Apr	May '19	Jun	Jul	Aug	Sep	0ct	Nov	Dec '19		Feb '20	Mar '20
	'19	Apr '19	May	Jun '19	Jul '19	Aug '19	Sep '19	Oct '19	Nov '19	'19	'20	'20	'20
	'19 \$319K	Apr '19 \$325K	May '19	Jun '19 \$325K	Jul '19 \$325K	Aug '19 \$325K	Sep '19 \$319K	Oct '19 \$324K	Nov '19 \$320K	'19 \$326K	'20 \$335K	'20 \$339K	'20 \$349K



Current Year

Prior Year



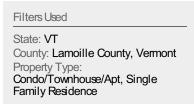
Avg Est Value

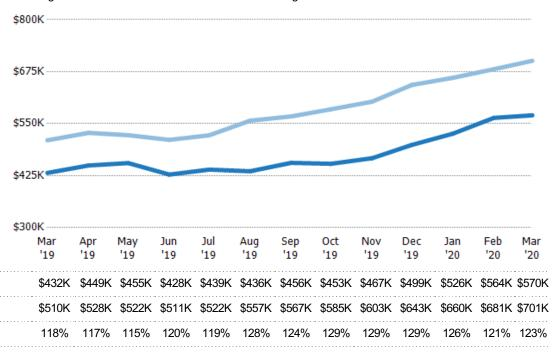
Avg Listing Price

Market Data Report

Average Listing Price vs Average Est Value

The average listing price as a percentage of the average AVM or RVM® valuation estimate for active listings each month.



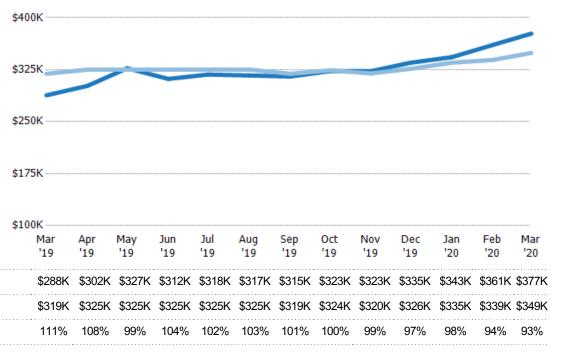


Median Listing Price vs Median Est Value

The median listing price as a percentage of the median AVM or RVM® valuation estimate for active listings each month.

Filters Used
State: VT
County: Lamoille County, Vermont
Property Type:
Condo/Townhouse/Apt, Single
Family Residence

Avg Listing Price as a % of Avg Est Value





Median Est Value

Median Listing Price

Med Listing Price as a % of Med Est Value





Median Days in RPR

The median number of days between when residential properties are first displayed as active listings in RPR and when accepted offers have been noted in RPR







Months of Inventory

Percent Change from Prior Year

Current Year

Prior Year

The number of months it would take to exhaust active listings at the current sales rate.

Filters Used State: VT County: Lamoille County, Vermont Property Type: Condo/Townhouse/Apt, Single Family Residence

Month/ Year	Months	% Chg.
Mar '20	7.81	-51%
Mar '19	15.9	-13.2%
Mar '18	18.4	24.9%

7.81	-51%
15.9	-13.2%
18.4	24.9%

Percent Change from Prior Year

30												
23												
15												
8	1				<u> </u>			^				
0												
Mar '19	Apr '19	May '19	Jun '19	Jul '19	Aug '19	Sep '19	Oct '19	Nov '19	Dec '19	Jan '20	Feb '20	Mar '20
 15.9	11.2	12.5	9.39	6.81	12.3	6.35	6.78	4.63	7.09	7.81	12.4	7.81
18.4	8.3	7.51	8.06	9.17	9.47	6.2	8.4	10.2	5.78	7.19	13	15.9
 -13%	35%	67%	17%	-26%	30%	2%	-19%	-55%	23%	9%	-4%	-51%

Current Year

Prior Year





Absorption Rate

The percentage of inventory sold per month.

Filters Used

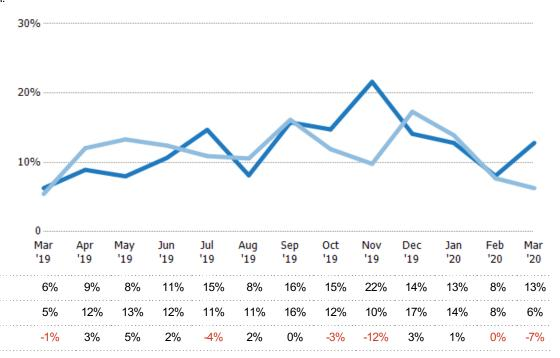
State: VT
County: Lamoille County, Vermont
Property Type:
Condo/Townhouse/Apt, Single
Family Residence



Current Year

Change from Prior Year

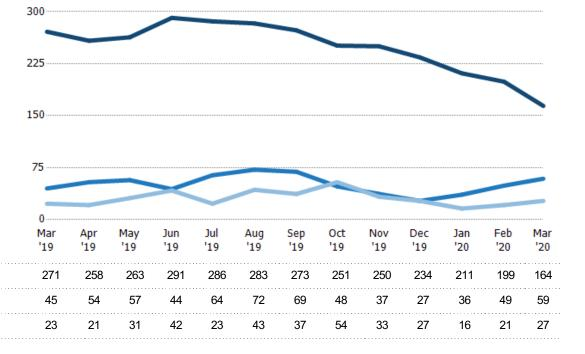
Prior Year



Active/Pending/Sold Units

The number of residential properties that were Active, Pending and Sold each month.

State: VT
County: Lamoille County, Vermont
Property Type:
Condo/Townhouse/Apt, Single
Family Residence



Active

Sold

Pending




Current Year

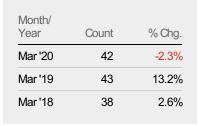
Prior Year

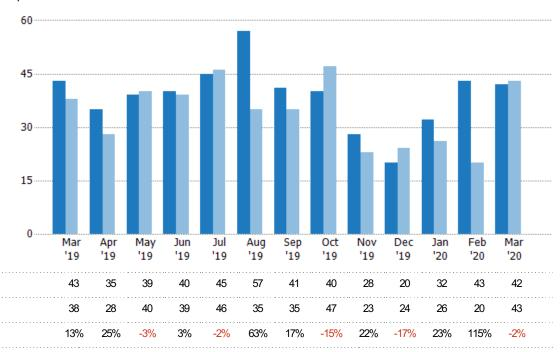
Market Data Report

New Pending Sales

The number of residential properties with accepted offers that were added each month.







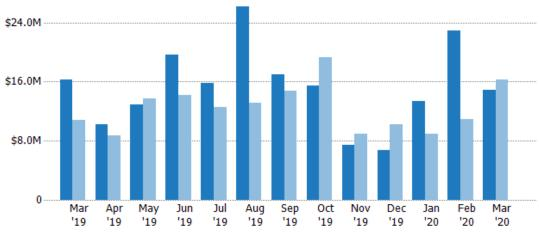
New Pending Sales Volume

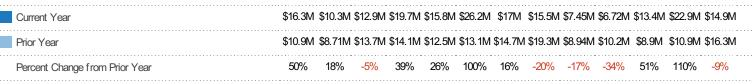
Percent Change from Prior Year

The sum of the sales price of residential properties with accepted offers that were added each month.

State: VT
County: Lamoille County, Vermont
Property Type:
Condo/Townhouse/Apt, Single
Family Residence

% Chg.
-8.8%
50.2%
37.5%



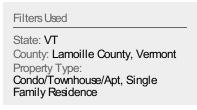


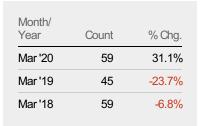


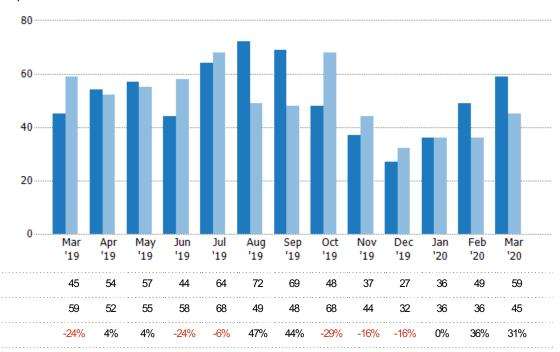


Pending Sales

The number of residential properties with accepted offers that were available at the end each month.







Pending Sales Volume

Percent Change from Prior Year

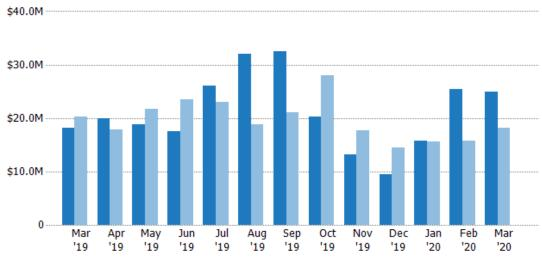
Current Year

Prior Year

The sum of the sales price of residential properties with accepted offers that were available at the end of each month.

State: VT
County: Lamoille County, Vermont
Property Type:
Condo/Townhouse/Apt, Single
Family Residence

Month/ Year	Volume	% Chg.
Mar '20	\$24.9M	36.7%
Mar '19	\$18.2M	-10.2%
Mar '18	\$20.3M	9.8%



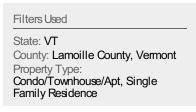




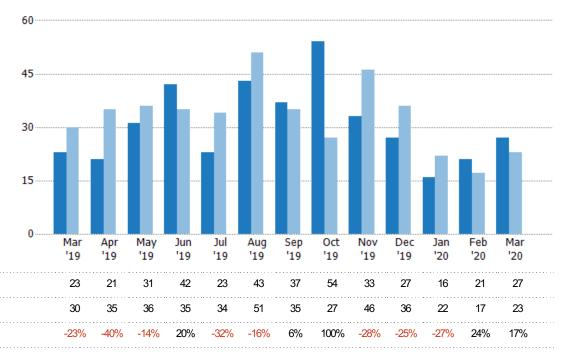


Closed Sales

The total number of residential properties sold each month.



Month/ Year	Count	% Chg.				
Mar '20	27	17.4%				
Mar '19	23	-23.3%				
Mar '18	30	-26.7%				



Closed Sales Volume

Percent Change from Prior Year

Current Year

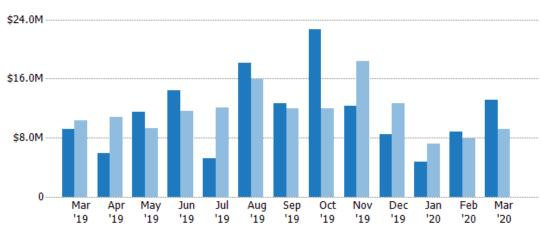
Prior Year

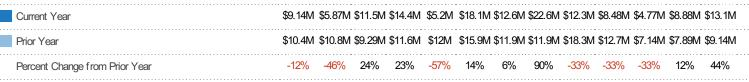
The sum of the sales price of residential properties sold each month.

Filters Used

State: VT
County: Lamoille County, Vermont
Property Type:
Condo/Townhouse/Apt, Single
Family Residence

Month/ Year	Volume	% Chg.
Mar '20	\$13.1M	43.8%
Mar '19	\$9.14M	-12.1%
Mar '18	\$10.4M	-41.2%





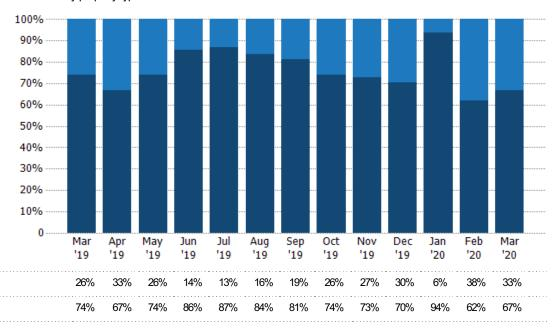




Closed Sales by Property Type

The percentage of residential properties sold each month by property type.

State: VT
County: Lamoille County, Vermont
Property Type:
Condo/Townhouse/Apt, Single
Family Residence



Average Sales Price

Single Family Residence

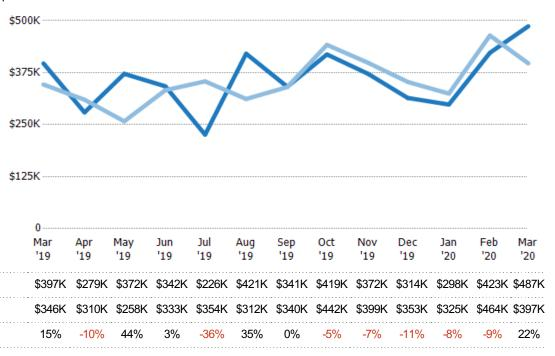
Condo/Townhouse

The average sales price of the residential properties sold each month.

State: VT
County: Lamoille County, Vermont
Property Type:
Condo/Townhouse/Apt, Single
Family Residence

Month/		
Year	Price	% Chg.
Mar '20	\$487K	22.5%
Mar '19	\$397K	14.7%
Mar '18	\$346K	-19.8%

Percent Change from Prior Year



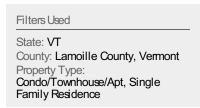


Current Year

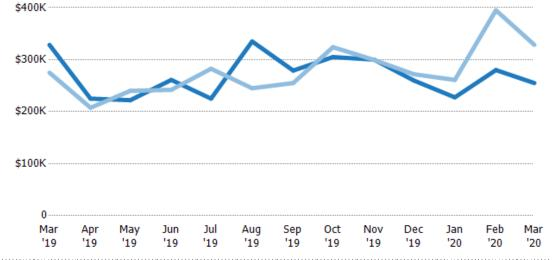
Prior Year

Median Sales Price

The median sales price of the residential properties sold each month.





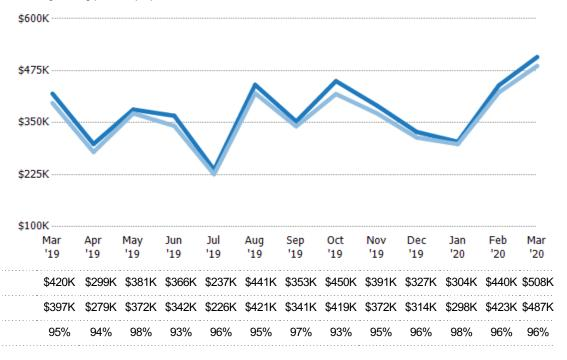


Current Year	\$329K	\$225K	\$222K	\$261K	\$225K	\$335K	\$279K	\$305K	\$300K	\$260K	\$228K	\$280K	\$255K
Prior Year	\$275K	\$208K	\$240K	\$242K	\$283K	\$245K	\$255K	\$324K	\$300K	\$272K	\$261K	\$395K	\$329K
Percent Change from Prior Year	19%	8%	-8%	8%	-20%	37%	9%	-6%	0%	-4%	-13%	-29%	-22%

Average Sales Price vs Average Listing Price

The average sales price as a percentage of the average listing price for properties sold each month.

State: VT
County: Lamoille County, Vermont
Property Type:
Condo/Townhouse/Apt, Single
Family Residence





Avg List Price

Avg Sales Price

Avg Sales Price as a $\%\,\text{of}\,$ Avg List Price



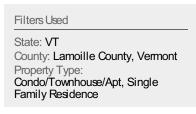
Median List Price

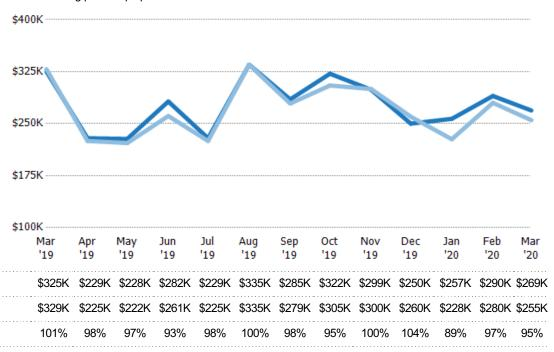
Median Sales Price

Market Data Report

Median Sales Price vs Median Listing Price

The median sales price as a percentage of the median listing price for properties sold each month.



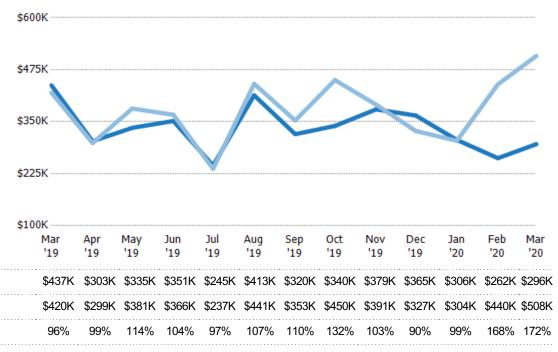


Average Sales Price vs Average Est Value

The average sales price as a percentage of the average AVM or RVM® valuation estimate for properties sold each month.

State: VT
County: Lamoille County, Vermont
Property Type:
Condo/Townhouse/Apt, Single
Family Residence

Med Sales Price as a % of Med List Price





Avg Est Value

Avg Sales Price

Avg Sales Price as a % of Avg Est Value



Median Est Value

Median Sales Price

Med Sales Price as a % of Med Est Value

Market Data Report

Median Sales Price vs Median Est Value

The median sales price as a percent of the median AVM or RVM® valuation estimate for properties sold each month.

Filters Used

State: VT
County: Lamoille County, Vermont
Property Type:
Condo/Townhouse/Apt, Single
Family Residence





