

Summary of Key Listing and Sales Metrics

A summary of the key metrics selected to be included in the report. MLS sources where licensed.

8 +/-	YTD 2018	YTD 2019	+ / -	May 2018	May 2019	Key Metrics
						isting Activity Charts Metrics
0 -16.4%	220	184	-3.4%	59	57	New Listing Count
7 -11.1%	\$72,267,457	\$64,227,470	+12.3%	\$17,690,000	\$19,858,690	New Listing Volume
A	N/A	NA	-5.7%	88	83	Active Listing Count
A	N/A	NA	+5%	\$33,194,543	\$34,852,510	Active Listing Volume
3 +4.7%	\$387,663	\$405,758	+11.3%	\$377,211	\$419,910	Average Listing Price
1 +4.3%	\$356,051	\$371,538	+7.2%	\$349,900	\$375,000	Median Listing Price
9 +43.4%	74.09	106.25	-17.4%	46	38	Median Daysin RPR
1 +27.6%	3.1	3.9	+22.6%	3.4	4.2	Months of Inventory
% -7%	32.51%	25.48%	-5.4%	29.55%	24.1%	Absorption Rate
						Sales Activity Charts Metrics
9 -5.8%	189	178	+_	53	53	New Pending Sales Count
8 -1.5%	\$60,686,518	\$59,756,156	+0.3%	\$17,716,778	\$17,775,490	New Pending Sales Volume
Ą	N/A	N/A	+5.5%	91	96	Pending Sales Count
A	N/A	NA	+8.4%	\$30,753,778	\$33,351,557	Pending Sales Volume
9 -0.8%	119	118	+6.7%	30	32	Closed Sales Count
7 +8.7%	\$35,694,437	\$38,784,424	+13.7%	\$8,836,400	\$10,051,065	Closed Sales Volume
3 +9.6%	\$299,953	\$328,682	+6.6%	\$294,547	\$314,096	Average Sales Price
4 +7%	\$287,604	\$307,758	+12.6%	\$265,000	\$298,500	Median Sales Price







New Listings

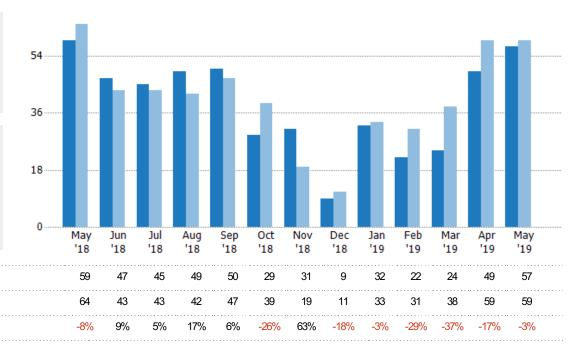
The number of new residential listings that were added each month.

Filters Used

ZIP: Essex Junction, VT 05452,
Williston, VT 05495

Property Type:
Condo/Townhouse/Apt, Single
Family Residence

Month/ Year	Count	% Chg.
May '19	57	-3.4%
May '18	59	-7.8%
May '17	64	-4.7%



New Listing Volume

Percent Change from Prior Year

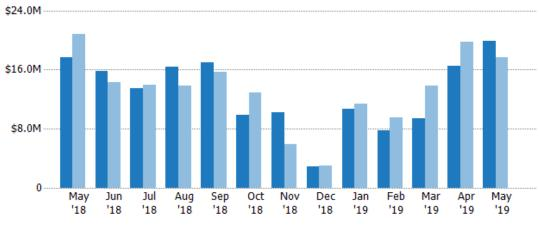
Current Year

Prior Year

The sum of the listing price of residential listings that were added each month.

ZIP: Essex Junction, VT 05452, Williston, VT 05495 Property Type: Condo/Townhouse/Apt, Single Family Residence

Month/ Year	Volume	% Chg.
May '19	\$19.9M	12.3%
May '18	\$17.7M	-15%
May '17	\$20.8M	-14.7%









Active Listings

The number of active residential listings at the end of each month.

ZIP: Essex Junction, VT 05452, Williston, VT 05495 Property Type: Condo/Townhouse/Apt, Single Family Residence

Count	% Chg.
83	-5.7%
88	-21.4%
112	25%
	83 88



Active Listing Volume

Percent Change from Prior Year

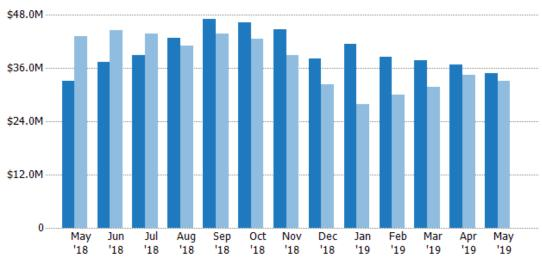
Current Year

Prior Year

The sum of the listing price of active residential listings at the end of each month.

ZIP: Essex Junction, VT 05452, Williston, VT 05495 Property Type: Condo/Townhouse/Apt, Single Family Residence

Month/ Year	Volume	% Chg.
May '19	\$34.9M	5%
May '18	\$33.2M	-23.3%
May '17	\$43.3M	14.6%







6% 5% 11%

Market Data Report

Average Listing Price

The average listing price of active residential listings at the end of each month.

ZIP: Essex Junction, VT 05452, WIlliston, VT 05495 Property Type: Condo/Townhouse/Apt, Single Family Residence

Month/ Year	Price	% Chg.
May '19	\$420K	11.3%
May '18	\$377K	-2.3%
May '17	\$386K	-8.3%

												_
375K												
250K												
3125K												
3125K												
0												
0												 Ma
0 May '18	Jun	Jul '18	Aug '18	Sep '18	Oct '18	Nov '18	Dec '18	Jan '19	Feb '19	Mar '19	Apr '19	Ma '19

6%

8%

Median Listing Price

Percent Change from Prior Year

Current Year
Prior Year

The median listing price of active residential listings at the end of each month.

\$400K __

ZIP: Essex Junction, VT 05452, Williston, VT 05495 Property Type: Condo/Townhouse/Apt, Single Family Residence

Month/ Year	Price	% Chg.
May '19	\$375K	7.2%
May '18	\$350K	-9.9%
May '17	\$389K	-9.9%

Percent Change from Prior Year

\$30	0K												
\$20	0K												
\$10	0K												
\$10	0												
\$10	0	Jun '18	Jul	Aug '18	Sep	Oct	Nov	Dec	Jan		Mar '19	Apr '19	May '19
\$10	0 May '18	Jun	Jul '18	Aug '18	Sep '18	Oct '18	Nov '18	Dec '18	Jan '19	'19	'19	'i9	'19
\$10	0 May '18	Jun '18	Jul '18 \$358K	Aug '18 \$353K	Sep '18 \$357K	Oct '18 \$365K	Nov '18 \$355K	Dec '18 \$360K	Jan '19 \$357K	'19 \$357K	'19 \$389K	'19 \$385K	'19 \$375K



Current Year
Prior Year



Avg Est Value

Avg Listing Price

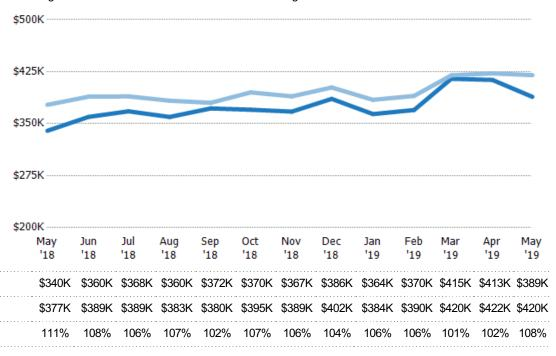
Market Data Report

Average Listing Price vs Average Est Value

The average listing price as a percentage of the average AVM or RVM® valuation estimate for active listings each month.

Filters Used

ZIP: Essex Junction, VT 05452,
Williston, VT 05495
Property Type:
Condo/Townhouse/Apt, Single
Family Residence

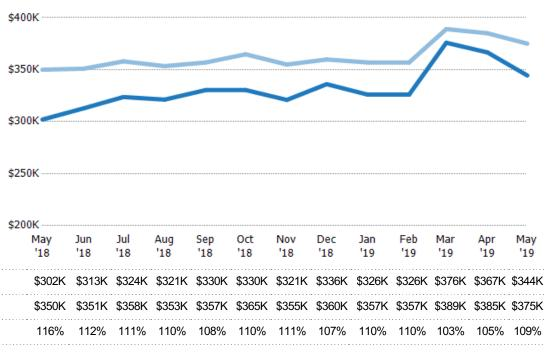


Median Listing Price vs Median Est Value

The median listing price as a percentage of the median AVM or RVM® valuation estimate for active listings each month.

ZIP: Essex Junction, VT 05452, Williston, VT 05495 Property Type: Condo/Townhouse/Apt, Single Family Residence

Avg Listing Price as a % of Avg Est Value





Median Est Value

Median Listing Price

Med Listing Price as a % of Med Est Value



Median Days in RPR

The median number of days between when residential properties are first displayed as active listings in RPR and when accepted offers have been noted in RPR.

ZIP: Essex Junction, VT 05452, Williston, VT 05495 Property Type: Condo/Townhouse/Apt, Single Family Residence

Days	% Chg.
38	-17.4%
46	-48%
88.5	-7.3%
	38 46



Months of Inventory

Percent Change from Prior Year

Current Year

Prior Year

The number of months it would take to exhaust active listings at the current sales rate.

May

ZIP: Essex Junction, VT 05452, WIlliston, VT 05495 Property Type: Condo/Townhouse/Apt, Single Family Residence

Month/ Year	Months	% Chg.
May '19	4.15	22.6%
May '18	3.38	-27.5%
May '17	4.67	11.1%

Percent Change from Prior Year

7.00	
5,25	
	,
3.50	1
1.75	
0	

'18	'18			'18								'19	
 3.38	3.2	1.82	3.11	2.88	4.33	3.03	3.65	4.15	4.3	6.43	3	4.15	
 4.67	2.98	2.33	2.28	3.59	3.08	2.56	2.45	2.15	5.4	3.64	3.31	3.38	
 -27%	8%	-22%	36%	-20%	41%	18%	49%	93%	-20%	77%	-9%	23%	

Current Year
Prior Year



Current Year

Change from Prior Year

Prior Year

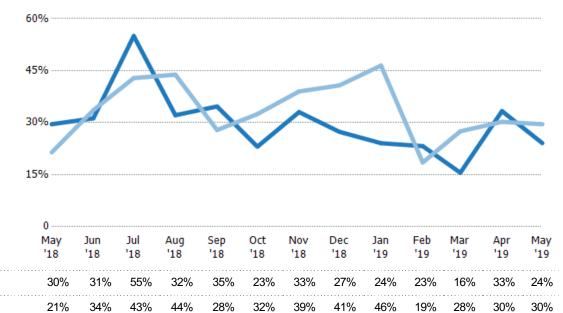
Market Data Report

Absorption Rate

The percentage of inventory sold per month.

ZIP: Essex Junction, VT 05452, Williston, VT 05495 Property Type: Condo/Townhouse/Apt, Single Family Residence

Rate	Chg.
24%	5.5%
30%	-8.1%
21%	-10%
	24%



9%

6%

13%

22%

-5%

12%

-3%

5%

Active/Pending/Sold Units

The number of residential properties that were Active, Pending and Sold each month.

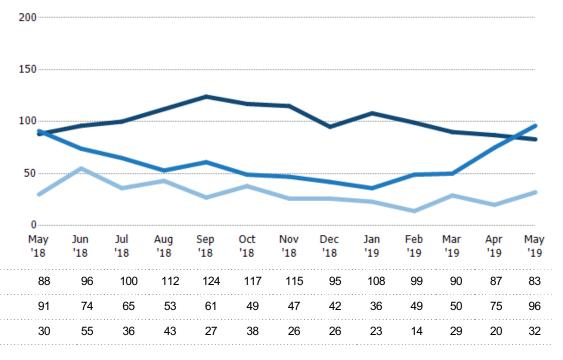
-8%

2%

-12%

12%

ZIP: Essex Junction, VT 05452, Williston, VT 05495 Property Type: Condo/Townhouse/Apt, Single Family Residence



Active

Sold

Pending

Current Year

Prior Year

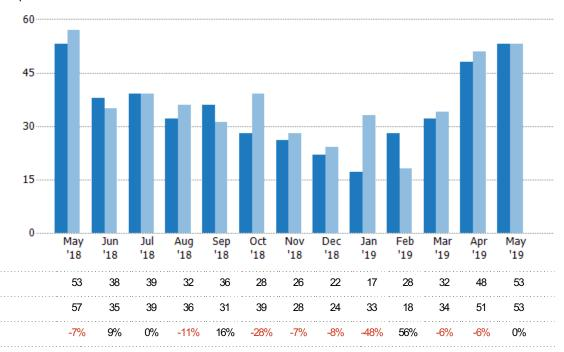
Market Data Report

New Pending Sales

The number of residential properties with accepted offers that were added each month.

ZIP: Essex Junction, VT 05452, Williston, VT 05495 Property Type: Condo/Townhouse/Apt, Single Family Residence

Month/ Year	Count	% Chg.
May '19	53	0%
May '18	53	-7%
May '17	57	-8.8%



New Pending Sales Volume

Percent Change from Prior Year

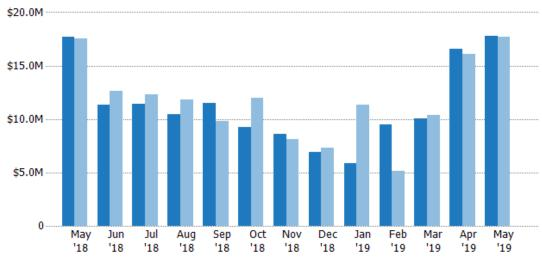
The sum of the sales price of residential properties with accepted offers that were added each month.

Filters Used

ZIP: Essex Junction, VT 05452,
Williston, VT 05495

Property Type:
Condo/Townhouse/Apt, Single
Family Residence

Month/ Year	Volume	% Chg.
May '19	\$17.8M	0.3%
May '18	\$17.7M	0.8%
May '17	\$17.6M	-8.4%



 Current Year
 \$17.7M \$11.3M \$11.4M \$10.4M \$11.5M \$9.21M \$8.57M \$6.91M \$5.89M \$9.48M \$10.1M \$16.5M \$17.8M

 Prior Year
 \$17.6M \$12.7M \$12.3M \$11.8M \$9.79M \$12M \$8.13M \$7.35M \$11.3M \$5.16M \$10.4M \$16.1M \$17.7M

 Percent Change from Prior Year
 1% -10% -8% -11% 18% -23% 5% -6% -48% 84% -3% 3% 0%

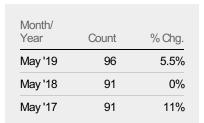


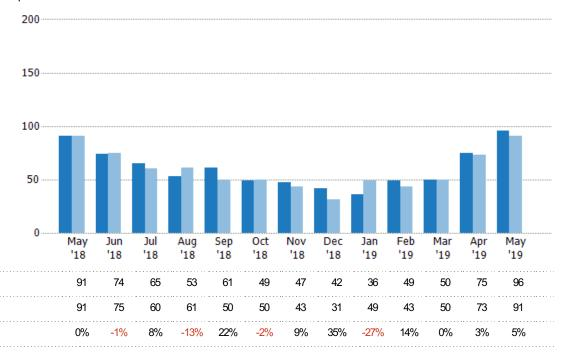


Pending Sales

The number of residential properties with accepted offers that were available at the end each month.

ZIP: Essex Junction, VT 05452, Williston, VT 05495 Property Type: Condo/Townhouse/Apt, Single Family Residence





Pending Sales Volume

Percent Change from Prior Year

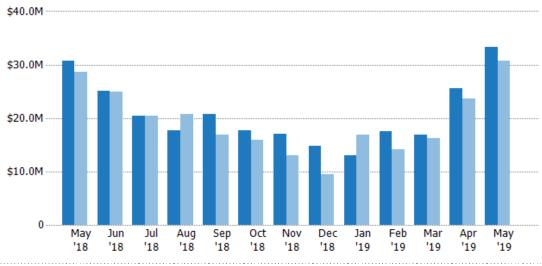
Current Year

Prior Year

The sum of the sales price of residential properties with accepted offers that were available at the end of each month.

ZIP: Essex Junction, VT 05452, Williston, VT 05495 Property Type: Condo/Townhouse/Apt, Single Family Residence

Month/ Year	Volume	% Chg.
May '19	\$33.4M	8.4%
May '18	\$30.8M	7.5%
May '17	\$28.6M	9.6%



| Current Year | \$30.8M \$25.1M \$20.5M \$17.7M \$20.8M \$17.7M \$14.9M \$13M \$17.5M \$16.9M \$25.6M \$33.4M |
| Prior Year | \$28.6M \$25M \$20.4M \$20.7M \$16.9M \$16.9M \$12.9M \$9.46M \$16.8M \$14.1M \$16.3M \$23.6M \$30.8M |
| Percent Change from Prior Year | 8% 0% 0% -15% 23% 11% 32% 57% -23% 25% 4% 8% 8%



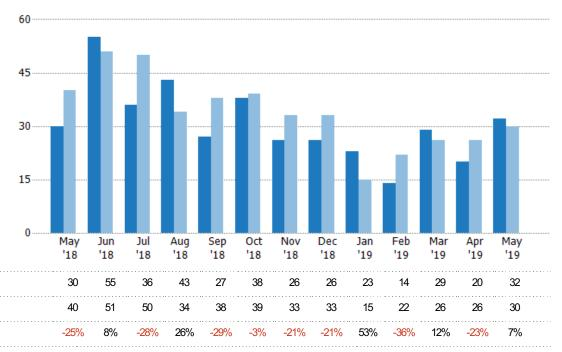


Closed Sales

The total number of residential properties sold each month.

ZIP: Essex Junction, VT 05452, Williston, VT 05495 Property Type: Condo/Townhouse/Apt, Single Family Residence

Count	% Chg.
32	6.7%
30	-25%
40	12.5%
	32



Closed Sales Volume

Percent Change from Prior Year

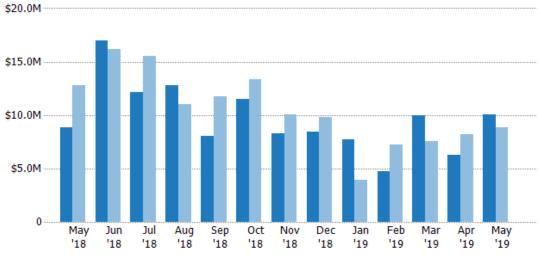
Current Year

Prior Year

The sum of the sales price of residential properties sold each month.

ZIP: Essex Junction, VT 05452, Williston, VT 05495 Property Type: Condo/Townhouse/Apt, Single Family Residence

Month/ Year	Volume	% Chg.
May '19	\$10.1M	13.7%
May '18	\$8.84M	-30.8%
May '17	\$12.8M	-0.3%



 Current Year
 \$8.84M
 \$17M
 \$12.1M
 \$12.8M
 \$8.08M
 \$11.5M
 \$8.31M
 \$8.46M
 \$7.73M
 \$4.76M
 \$9.95M
 \$6.3M
 \$10.1M

 Prior Year
 \$12.8M
 \$16.2M
 \$15.5M
 \$11M
 \$11.7M
 \$13.4M
 \$10.1M
 \$9.83M
 \$3.93M
 \$7.2M
 \$7.52M
 \$8.21M
 \$8.84M

 Percent Change from Prior Year
 -31%
 5%
 -22%
 16%
 -31%
 -14%
 -18%
 -14%
 97%
 -34%
 32%
 -23%
 14%



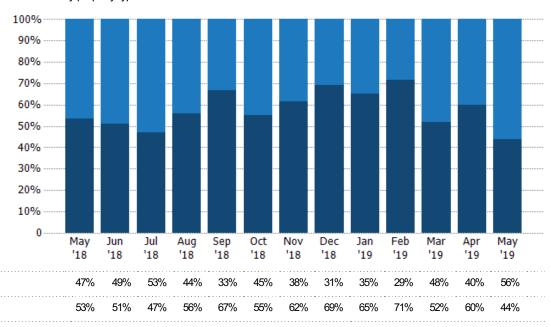
Closed Sales by Property Type

The percentage of residential properties sold each month by property type.

Filters Used

ZIP: Essex Junction, VT 05452,
Williston, VT 05495

Property Type:
Condo/Townhouse/Apt, Single
Family Residence



Average Sales Price

Single Family Residence

Condo/Townhouse

The average sales price of the residential properties sold each month.

ZIP: Essex Junction, VT 05452, Williston, VT 05495 Property Type: Condo/Townhouse/Apt, Single Family Residence

Month/ Year	Price	% Chg.
May '19	\$314K	6.6%
May '18	\$295K	-7.8%
May '17	\$319K	-11.4%

Percent Change from Prior Year

\$400)K	 			 		 	 	
\$300)K			_				 	_
\$200)K	 			 		 	 	
\$100)K	 			 		 	 	
	0 May '18		Aug '18			Dec '18		Apr '19	May '19
	\$295K	 	\$298K		 		 	 	

\$319K \$317K \$310K \$324K \$309K \$343K \$306K \$298K \$262K \$327K \$289K \$316K \$295K

5%

9%

28%

4%

19%

0%

7%



Current Year
Prior Year

-8%

-2%

9%

-8%

-3%

-12%

Current Year

Prior Year

Market Data Report

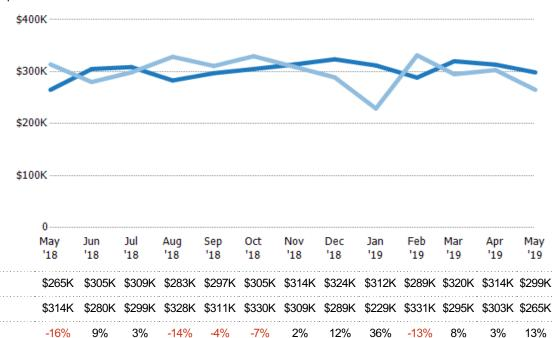
Median Sales Price

The median sales price of the residential properties sold each month.

ZIP: Essex Junction, VT 05452, Williston, VT 05495 Property Type: Condo/Townhouse/Apt, Single Family Residence

Month/ Year	Price	% Chg.
May '19	\$299K	12.6%
May '18	\$265K	-15.6%
May '17	\$314K	-17.2%

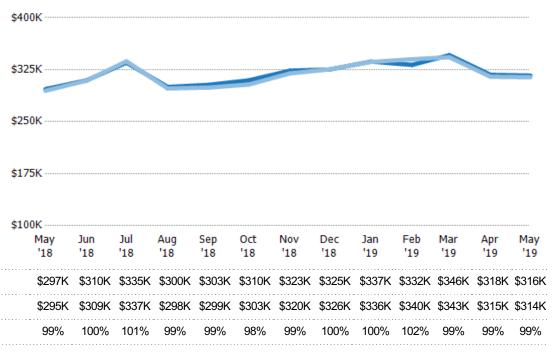
Percent Change from Prior Year



Average Sales Price vs Average Listing Price

The average sales price as a percentage of the average listing price for properties sold each month.

ZIP: Essex Junction, VT 05452, Williston, VT 05495 Property Type: Condo/Townhouse/Apt, Single Family Residence





Avg List Price

Avg Sales Price

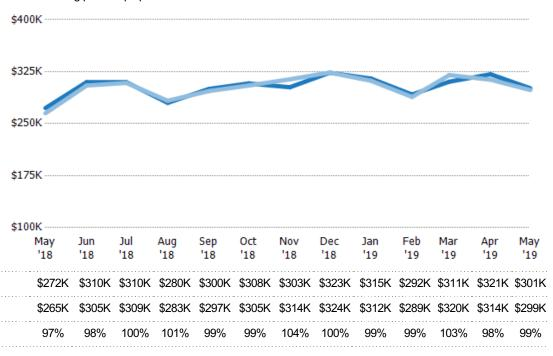
Avg Sales Price as a % of Avg List Price



Median Sales Price vs Median Listing Price

The median sales price as a percentage of the median listing price for properties sold each month.

ZIP: Essex Junction, VT 05452, Williston, VT 05495 Property Type: Condo/Townhouse/Apt, Single Family Residence



Average Sales Price vs Average Est Value

The average sales price as a percentage of the average AVM or RVM® valuation estimate for properties sold each month.

Eilters Used

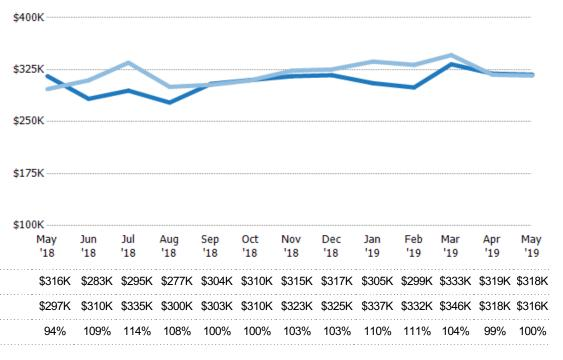
ZIP: Essex Junction, VT 05452,
Williston, VT 05495

Property Type:
Condo/Townhouse/Apt, Single
Family Residence

Med Sales Price as a % of Med List Price

Median List Price

Median Sales Price





Avg Est Value

Avg Sales Price

Avg Sales Price as a % of Avg Est Value



Median Sales Price vs Median Est Value

The median sales price as a percent of the median AVM or RVM® valuation estimate for properties sold each month.

Filters Used

Median Est Value

Median Sales Price

ZIP: Essex Junction, VT 05452, WIlliston, VT 05495 Property Type: Condo/Townhouse/Apt, Single Family Residence





