Summary of Key Listing and Sales Metrics

A summary of the key metrics selected to be included in the report. MLS sources where licensed.

18 + / -	YTD 2018	YTD 2019	+ / -	May 2018	May 2019	Key Metrics
						Listing Activity Charts Metrics
68 +20.6%	68	82	-15.4%	26	22	New Listing Count
50 +51.8%	\$33,066,950	\$50,191,600	-15.1%	\$14,602,700	\$12,404,400	New Listing Volume
/A	N/A	N/A	+5.7%	88	93	Active Listing Count
/A	N/A	N/A	+19.7%	\$64,145,700	\$76,765,400	Active Listing Volume
99 +16.5%	\$724,099	\$843,679	+13.2%	\$728,928	\$825,434	Average Listing Price
35 -2.5%	\$590,385	\$575,495	+1.7%	\$575,000	\$585,000	Median Listing Price
16 +3.5%	190.16	196.73	-23.3%	193	148	Median Days in RPR
.3 -31.6%	11.3	7.8	+58.5%	5.9	9.3	Months of Inventory
.% +4.1%	8.82%	12.9%	-6.3%	17.05%	10.75%	Absorption Rate
						Sales Activity Charts Metrics
68 +-	68	68	-12.5%	16	14	New Pending Sales Count
50 +2.7%	\$34,813,250	\$35,750,500	-11%	\$8,143,950	\$7,246,400	New Pending Sales Volume
/A	NA	N/A	+22.7%	22	27	Pending Sales Count
/A	NA	NA	+21.6%	\$13,357,450	\$16,247,300	Pending Sales Volume
61 -11.5%	61	54	-7.1%	14	13	Closed Sales Count
94 +3.2%	\$27,217,194	\$28,097,250	+49.1%	\$5,275,810	\$7,868,000	Closed Sales Volume
34 +16.6%	\$446,184	\$520,319	+60.6%	\$376,844	\$605,231	Average Sales Price
27 +16.6%	\$368,027	\$429,102	+65.9%	\$292,405	\$485,000	Median Sales Price







New Listings

The number of new residential listings that were added each month.

Filters Used

ZIP: Moscow, VT 05662, Stowe, VT 05672

Property Type:
Condo/Townhouse/Apt, Single Family Residence

Month/ Year	Count	% Chg.
May '19	22	-15.4%
May '18	26	-13.3%
May '17	30	-20%



New Listing Volume

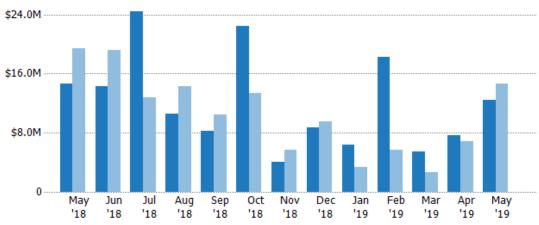
Percent Change from Prior Year

Current Year

Prior Year

The sum of the listing price of residential listings that were added each month.

Month/ Year	Volume	% Chg.
May '19	\$12.4M	-15.1%
May '18	\$14.6M	-24.9%
May '17	\$19.4M	-21.8%









Active Listings

The number of active residential listings at the end of each month.

Filters Used

ZIP: Moscow, VT 05662, Stowe, VT 05672

Property Type:
Condo/Townhouse/Apt, Single Family Residence

Month/ Year	Count	% Chg.
May '19	93	5.7%
May '18	88	-20.7%
May '17	111	2.7%



Active Listing Volume

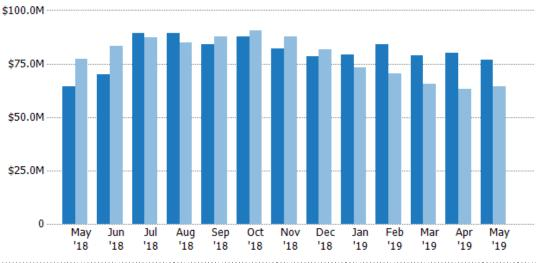
Percent Change from Prior Year


Current Year

Prior Year

The sum of the listing price of active residential listings at the end of each month.

Month/ Year	Volume	% Chg.
May '19	\$76.8M	19.7%
May '18	\$64.1M	-16.7%
May '17	\$77M	-18.1%







Average Listing Price

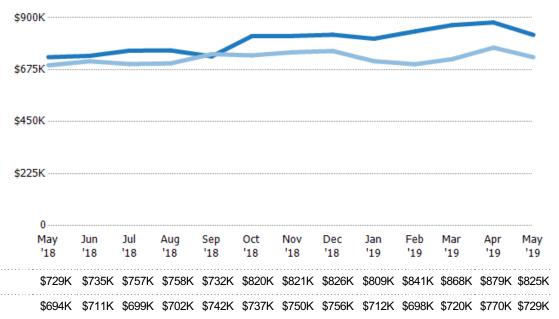
The average listing price of active residential listings at the end of each month.

Filters Used

ZIP: Moscow, VT 05662, Stowe, VT 05672

Property Type:
Condo/Townhouse/Apt, Single Family Residence

Month/ Year	Price	% Chg.
May '19	\$825K	13.2%
May '18	\$729K	5%
May '17	\$694K	-20.2%



9%

20%

Median Listing Price

Percent Change from Prior Year

Current Year

Prior Year

The median listing price of active residential listings at the end of each month.

5%

3%

8%

8%

Filters Used

ZIP: Moscow, VT 05662, Stowe, VT 05672

Property Type:
Condo/Townhouse/Apt, Single Family Residence

Month/ Year	Price	% Chg.
May '19	\$585K	1.7%
May '18	\$575K	16.2%
May '17	\$495K	-20.2%

Percent Change from Prior Year

525K												
5J2JK												
\$350K												
\$175K												
0												
0 May '18	Jun '18	Jul		Sep	0ct	Nov	Dec	Jan	Feb '19	Mar '19	Apr '19	May '19
0 May '18	Jun	Jul '18	Aug '18	Sep '18	Oct '18	Nov '18	Dec '18	Jan '19	'19	'19	'19	'19
0 May '18 \$575K	Jun '18	Jul '18 \$592K	Aug '18 \$580K	Sep '18 \$575K	Oct '18 \$560K	Nov '18 \$555K	Dec '18 \$560K	Jan '19 \$525K	'19 \$573K	'19 \$599K	'19 \$600K	'19 \$585K



Current Year
Prior Year



Avg Est Value

Avg Listing Price

Market Data Report

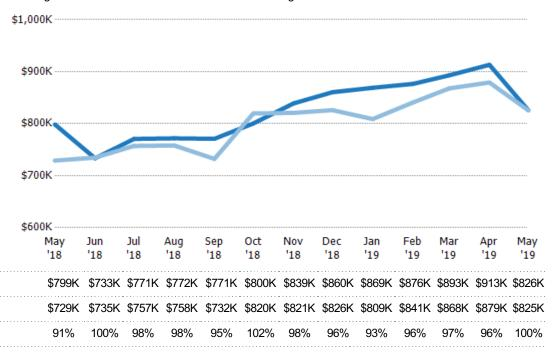
Average Listing Price vs Average Est Value

The average listing price as a percentage of the average AVM or RVM® valuation estimate for active listings each month.

Filters Used

ZIP: Moscow, VT 05662, Stowe, VT 05672

Property Type:
Condo/Townhouse/Apt, Single
Family Residence



Median Listing Price vs Median Est Value

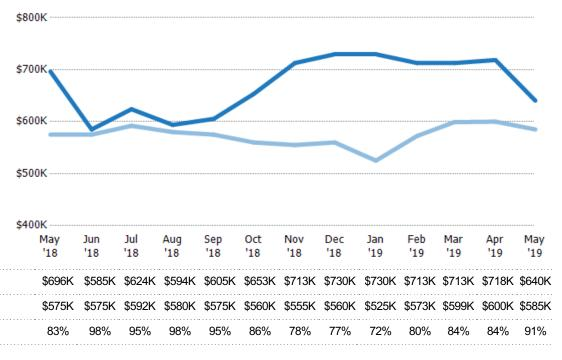
The median listing price as a percentage of the median AVM or RVM® valuation estimate for active listings each month.

Filters Used

ZIP: Moscow, VT 05662, Stowe, VT 05672

Property Type:
Condo/Townhouse/Apt, Single
Family Residence

Avg Listing Price as a % of Avg Est Value





Median Est Value

Median Listing Price

Med Listing Price as a % of Med Est Value



Median Days in RPR

The median number of days between when residential properties are first displayed as active listings in RPR and when accepted offers have been noted in RPR.

ZIP: Moscow, VT 05662, Stowe, VT 05672
Property Type:
Condo/Townhouse/Apt, Single Family Residence





Months of Inventory

Percent Change from Prior Year

Current Year

Prior Year

The number of months it would take to exhaust active listings at the current sales rate.

21%

19%

-19%

-16%

-20%

-13%

1%

7%

13%

20%

ZIP: Moscow, VT 05662, Stowe, VT 05672
Property Type:
Condo/Townhouse/Apt, Single Family Residence

Month/ Year	Months	% Chg.
May '19	9.3	58.5%
May '18	5.87	-47.1%
May '17	11.1	2.7%

Percent Change from Prior Year

15												
10									\	<u> </u>		
	_/				V				V			
5							\ /					
5							\					
0 May '18	Jun '18	Jul '18		Sep '18	0ct	Nov '18	Dec '18	Jan '19	Feb '19	Mar '19	Apr '19	 May '19
May	Jun	Jul	Aug	Sep	Oct	Nov	Dec	Jan	Feb	Mar	Apr	May
May '18	Jun '18	Jul '18	Aug '18	Sep '18	Oct '18	Nov '18	Dec '18 4.32	Jan '19	Feb '19	Mar '19	Apr '19	May '19

Current Year
Prior Year



6/6/2019

6 of 14

Current Year

Prior Year

Change from Prior Year

Market Data Report

Absorption Rate

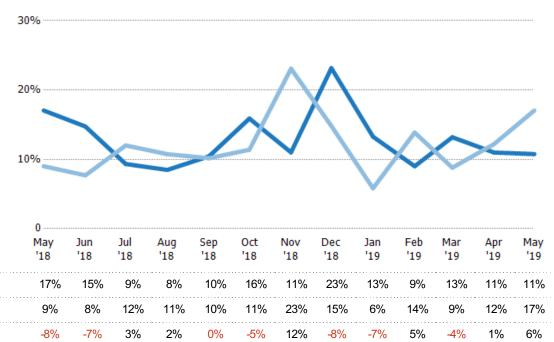
The percentage of inventory sold per month.

Filters Used

ZIP: Moscow, VT 05662, Stowe, VT 05672

Property Type:
Condo/Townhouse/Apt, Single Family Residence

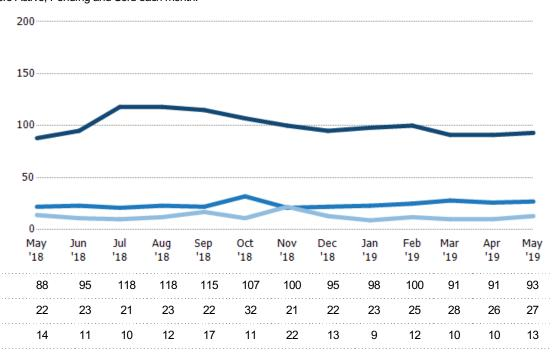
Month/ Year	Rate	Chg.
May '19	11%	6.3%
May '18	17%	-8%
May '17	9%	-2.6%



Active/Pending/Sold Units

The number of residential properties that were Active, Pending and Sold each month.

ZIP: Moscow, VT 05662, Stowe, VT 05672
Property Type:
Condo/Townhouse/Apt, Single
Family Residence



Active

Sold

Pending



Current Year

Prior Year

Market Data Report

New Pending Sales

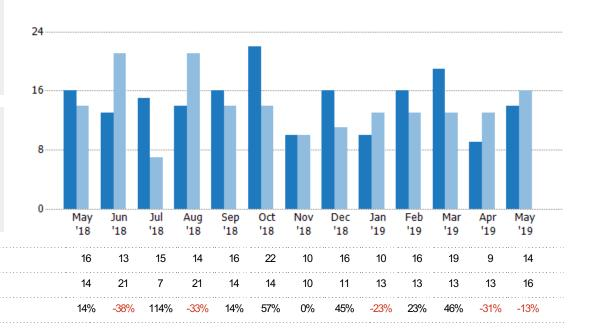
The number of residential properties with accepted offers that were added each month.

Filters Used

ZIP: Moscow, VT 05662, Stowe, VT 05672

Property Type:
Condo/Townhouse/Apt, Single Family Residence

Month/ Year	Count	% Chg.
May '19	14	-12.5%
May '18	16	14.3%
May '17	14	-50%

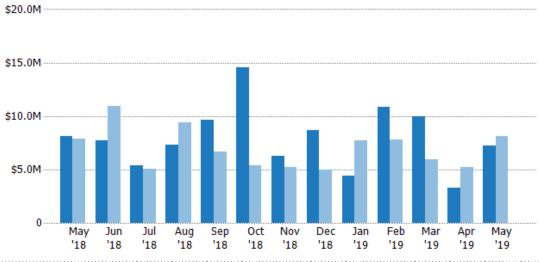


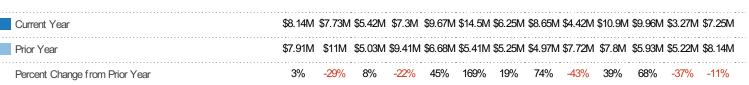
New Pending Sales Volume

Percent Change from Prior Year

The sum of the sales price of residential properties with accepted offers that were added each month.

Month/ Year	Volume	% Chg.
May '19	\$7.25M	-11%
May '18	\$8.14M	3%
May '17	\$7.91M	-36.5%









Pending Sales

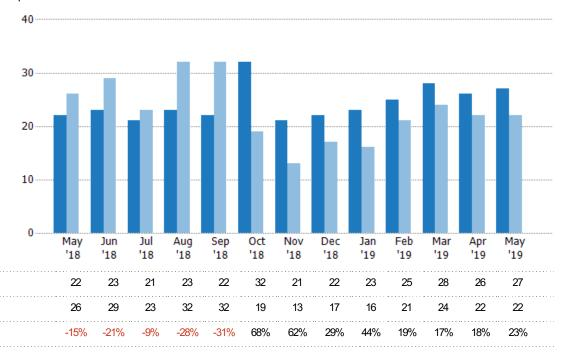
The number of residential properties with accepted offers that were available at the end each month.

Filters Used

ZIP: Moscow, VT 05662, Stowe, VT 05672

Property Type:
Condo/Townhouse/Apt, Single Family Residence

Month/ Year	Count	% Chg.
May '19	27	22.7%
May '18	22	-15.4%
May '17	26	-42.3%



Pending Sales Volume

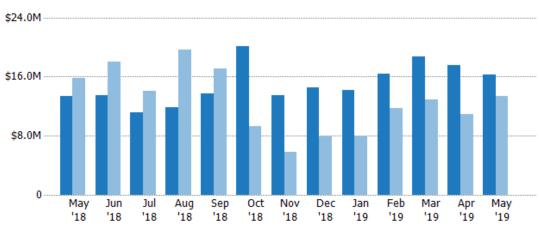
Percent Change from Prior Year

Current Year

Prior Year

The sum of the sales price of residential properties with accepted offers that were available at the end of each month.

Month/ Year	Volume	% Chg.
May '19	\$16.2M	21.6%
May '18	\$13.4M	-15.7%
May '17	\$15.8M	-46.9%









Closed Sales

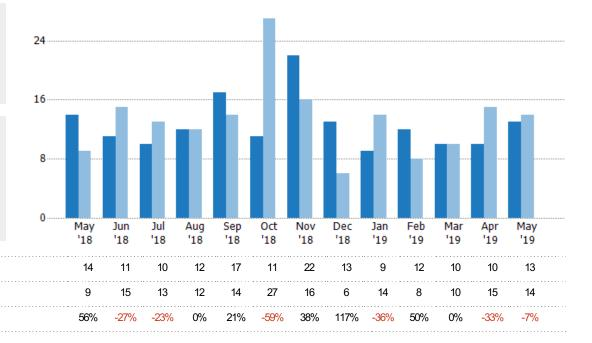
The total number of residential properties sold each month.

Filters Used

ZIP: Moscow, VT 05662, Stowe, VT 05672

Property Type:
Condo/Townhouse/Apt, Single
Family Residence

Month/ Year	Count	% Chg.
May '19	13	-7.1%
May '18	14	55.6%
May '17	9	-11.1%



Closed Sales Volume

Percent Change from Prior Year

Current Year

Prior Year

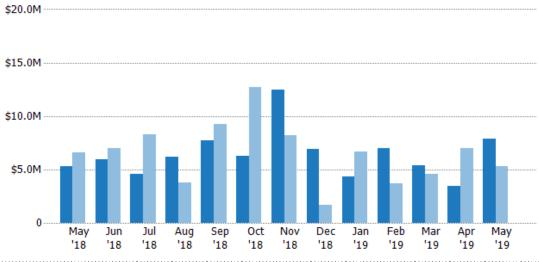
The sum of the sales price of residential properties sold each month.

Filters Used

ZIP: Moscow, VT 05662, Stowe, VT 05672

Property Type:
Condo/Townhouse/Apt, Single
Family Residence

Month/ Year	Volume	% Chg.
May '19	\$7.87M	49.1%
May '18	\$5.28M	-19.5%
May '17	\$6.56M	-24.4%



Current Year \$5.28M \$5.98M \$4.58M \$6.2M \$7.7M \$6.23M \$12.5M \$6.93M \$4.37M \$7.03M \$5.39M \$3.44M \$7.87M

Prior Year \$6.56M \$6.98M \$8.3M \$3.77M \$9.24M \$12.7M \$8.19M \$1.7M \$6.69M \$3.67M \$4.56M \$7.03M \$5.28M

Percent Change from Prior Year -20% -14% -45% 65% -17% -51% 53% 309% -35% 92% 18% -51% 49%

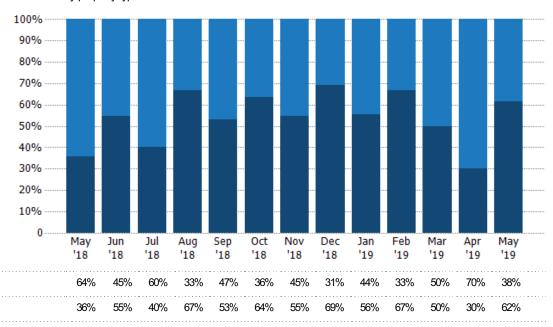




Closed Sales by Property Type

The percentage of residential properties sold each month by property type.

ZIP: Moscow, VT 05662, Stowe, VT 05672
Property Type:
Condo/Townhouse/Apt, Single Family Residence



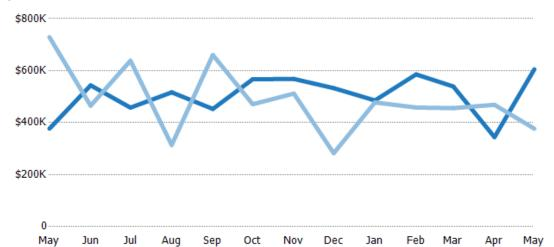
Average Sales Price

Single Family Residence

Condo/Townhouse

The average sales price of the residential properties sold each month.

Month/ Year	Price	% Chg.
May '19	\$605K	60.6%
May '18	\$377K	-48.3%
May '17	\$729K	-15%







Current Year

Prior Year

Market Data Report

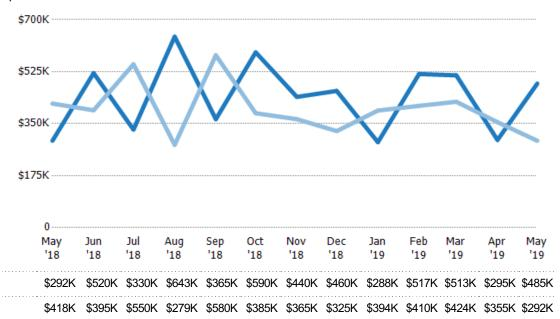
Median Sales Price

The median sales price of the residential properties sold each month.

ZIP: Moscow, VT 05662, Stowe, VT 05672
Property Type:
Condo/Townhouse/Apt, Single Family Residence

Month/			
Year	Price	% Chg.	
May '19	\$485K	65.9%	
May '18	\$292K	-30%	
May '17	\$418K	-41.6%	

Percent Change from Prior Year



Average Sales Price vs Average Listing Price

The average sales price as a percentage of the average listing price for properties sold each month.

-30%

-40%

131%

-37%

53%

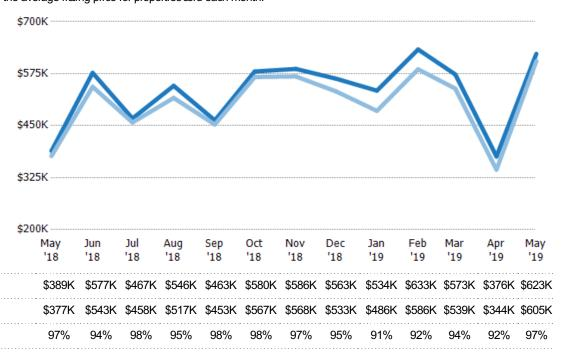
21%

42%

-27%

26%

ZIP: Moscow, VT 05662, Stowe, VT 05672
Property Type:
Condo/Townhouse/Apt, Single
Family Residence





Avg List Price

Avg Sales Price

Avg Sales Price as a % of Avg List Price



Median List Price

Median Sales Price

Market Data Report

Median Sales Price vs Median Listing Price

The median sales price as a percentage of the median listing price for properties sold each month.

ZIP: Moscow, VT 05662, Stowe, VT 05672
Property Type:
Condo/Townhouse/Apt, Single
Family Residence



Average Sales Price vs Average Est Value

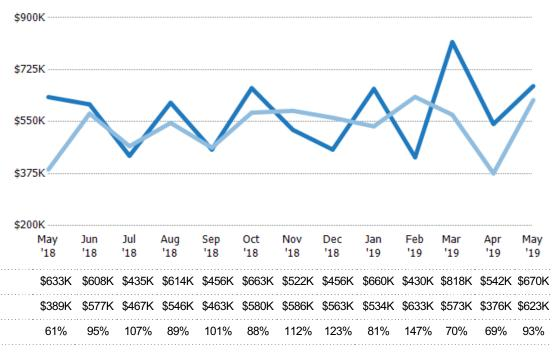
The average sales price as a percentage of the average AVM or RVM® valuation estimate for properties sold each month.

Filters Used

ZIP: Moscow, VT 05662, Stowe, VT 05672

Property Type:
Condo/Townhouse/Apt, Single
Family Residence

Med Sales Price as a % of Med List Price





Avg Est Value

Avg Sales Price

Avg Sales Price as a % of Avg Est Value



Median Sales Price vs Median Est Value

The median sales price as a percent of the median AVM or RVM® valuation estimate for properties sold each month.

\$297K

45%

90%

\$549K \$337K \$707K \$365K

110%

87%

78%

Filters Used

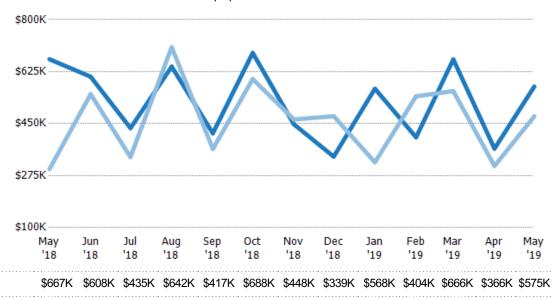
ZIP: Moscow, VT 05662, Stowe, VT 05672

Median Est Value

Median Sales Price

Med Sales Price as a % of Med Est Value

Property Type: Condo/Townhouse/Apt, Single Family Residence



\$600K

87%

\$464K \$475K

140%

104%

\$320K

56%

\$542K \$559K

84%

134%



