

## Summary of Key Listing and Sales Metrics

A summary of the key metrics selected to be included in the report. MLS sources where licensed.

Key Metrics	May 2019	May 2018	+ / -	YTD 2019	YTD 2018	+ / -
sting Activity Charts Metrics						
New Listing Count	45	46	-2.2%	154	142	+8.5%
New Listing Volume	\$17,221,775	\$16,984,600	+1.4%	\$58,996,475	\$50,046,355	+17.9%
Active Listing Count	44	59	-25.4%	NA	N/A	
Active Listing Volume	\$18,066,175	\$25,588,455	-29.4%	NA	N/A	
Average Listing Price	\$410,595	\$433,703	-5.3%	\$445,787	\$400,774	+11.2%
Median Listing Price	\$369,995	\$329,900	+12.2%	\$376,780	\$322,999	+16.7%
Median Daysin RPR	30	35	-14.3%	47.8	63.84	-25.1%
Months of Inventory	1.6	3.7	-57.4%	2.1	2.7	-22.5%
Absorption Rate	63.64%	27.12%	+36.5%	47.28%	36.64%	+10.6%
ales Activity Charts Metrics						
New Pending Sales Count	33	32	+3.1%	142	119	+19.3%
New Pending Sales Volume	\$14,873,600	\$9,608,800	+54.8%	\$55,276,200	\$37,681,300	+46.7%
Pending Sales Count	72	42	+71.4%	NA	N/A	
Pending Sales Volume	\$29,813,400	\$12,740,000	+134%	NA	N/A	
Closed Sales Count	22	24	-8.3%	97	87	+11.5%
Closed Sales Volume	\$8,266,150	\$7,067,861	+17%	\$33,018,211	\$27,320,601	+20.9%
Average Sales Price	\$375,734	\$294,494	+27.6%	\$340,394	\$314,030	+8.4%
Median Sales Price	\$366,000	\$283,500	+29.1%	\$307,891	\$286,795	+7.4%







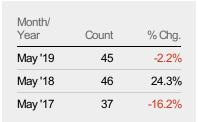
#### **New Listings**

The number of new residential listings that were added each month.

Filters Used

ZIP: Burlington, VT 05401,
Burlington, VT 05402, Winooski, VT
05404, Burlington, VT 05406,
Burlington, VT 05408

Property Type:
Condo/Townhouse/Apt, Single
Family Residence





### New Listing Volume

Percent Change from Prior Year

Current Year
Prior Year

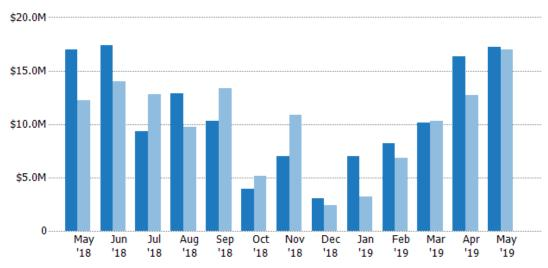
The sum of the listing price of residential listings that were added each month.

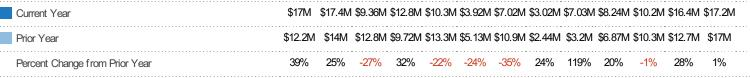
Filters Used

ZIP: Burlington, VT 05401,
Burlington, VT 05402, Winooski, VT
05404, Burlington, VT 05406,
Burlington, VT 05408

Property Type:
Condo/Townhouse/Apt, Single
Family Residence

Month/ Year	Volume	% Chg.
May '19	\$17.2M	1.4%
May '18	\$17M	39.3%
May '17	\$12.2M	-12.1%







#### **Active Listings**

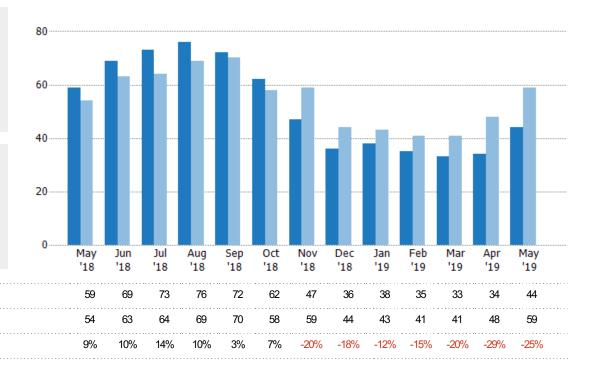
The number of active residential listings at the end of each month.

Filters Used

ZIP: Burlington, VT 05401,
Burlington, VT 05402, Winooski, VT
05404, Burlington, VT 05406,
Burlington, VT 05408

Property Type:
Condo/Townhouse/Apt, Single
Family Residence

Month/ Year	Count	% Chg.
May '19	44	-25.4%
May '18	59	9.3%
May '17	54	-14.8%



### **Active Listing Volume**

Percent Change from Prior Year

Current Year

Prior Year

The sum of the listing price of active residential listings at the end of each month.

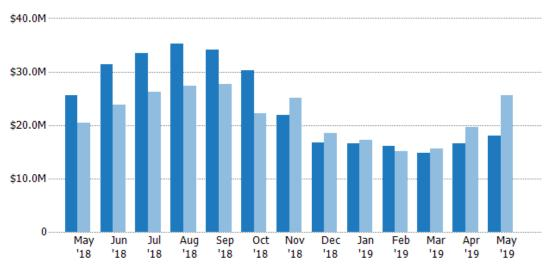
Eilters Used

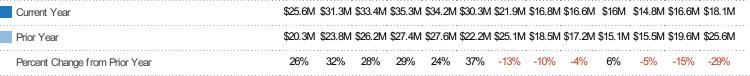
ZIP: Burlington, VT 05401,
Burlington, VT 05402, Winooski, VT
05404, Burlington, VT 05406,
Burlington, VT 05408

Property Type:
Condo/Townhouse/Apt, Single

Condo/Townhouse/Apt, Single Family Residence

Month/ Year	Volume	% Chg.
May '19	\$18.1M	-29.4%
May '18	\$25.6M	25.8%
May '17	\$20.3M	-20.2%







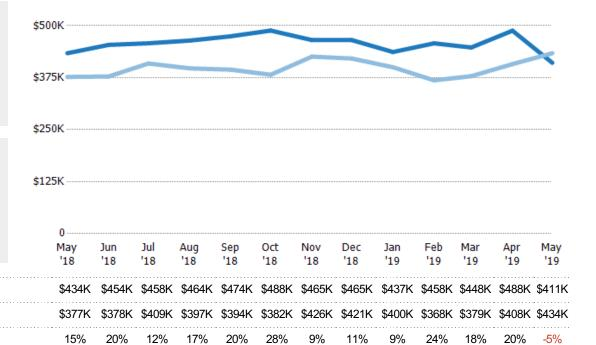


#### **Average Listing Price**

The average listing price of active residential listings at the end of each month.

Filters Used ZIP: Burlington, VT 05401, Burlington, VT 05402, Wnooski, VT 05404, Burlington, VT 05406, Burlington, VT 05408 Property Type: Condo/Townhouse/Apt, Single Family Residence

Month/ Year	Price	% Chg.
May '19	\$411K	-5.3%
May '18	\$434K	15.1%
May '17	\$377K	-6.4%



#### Median Listing Price

Percent Change from Prior Year

Current Year

Prior Year

The median listing price of active residential listings at the end of each month.

\$500K

24%

2%

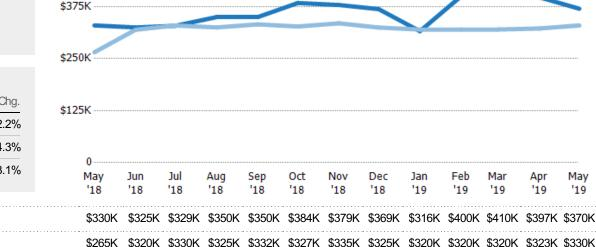
0%

Filters Used ZIP: Burlington, VT 05401, Burlington, VT 05402, Winooski, VT 05404, Burlington, VT 05406, Burlington, VT 05408 Property Type: Condo/Townhouse/Apt, Single

Family Residence

Month/ Year	Price	% Chg.
May '19	\$370K	12.2%
May '18	\$330K	24.3%
May '17	\$265K	3.1%

Percent Change from Prior Year



Current Year

Prior Year



14%

-1%

25%

28%

Apr

'19

23%

May

'19

12%

\$323K \$330K

8%

5%

17%

13%

#### Average Listing Price vs Average Est Value

The average listing price as a percentage of the average AVM or RVM® valuation estimate for active listings each month.



ZIP: Burlington, VT 05401, Burlington, VT 05402, Winooski, VT 05404, Burlington, VT 05406, Burlington, VT 05408 Property Type: Condo/Townhouse/Apt, Single Family Residence



### Median Listing Price vs Median Est Value

The median listing price as a percentage of the median AVM or RVM® valuation estimate for active listings each month.

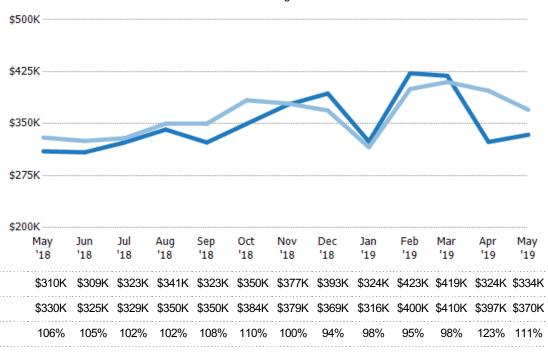
#### Filters Used

Avg Est Value

Avg Listing Price

ZIP: Burlington, VT 05401, Burlington, VT 05402, Winooski, VT 05404, Burlington, VT 05406, Burlington, VT 05408 Property Type: Condo/Townhouse/Apt, Single Family Residence

Avg Listing Price as a % of Avg Est Value





Median Est Value

Median Listing Price

Med Listing Price as a % of Med Est Value



#### Median Days in RPR

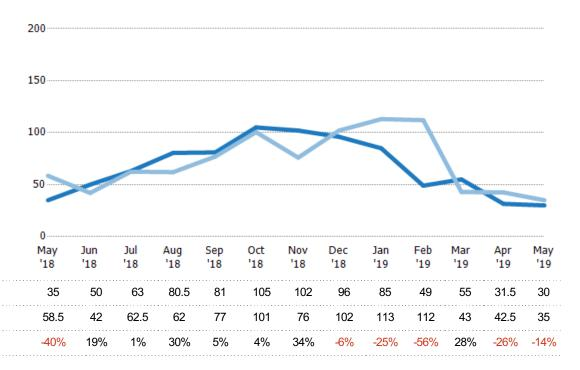
The median number of days between when residential properties are first displayed as active listings in RPR and when accepted offers have been noted in RPR

Filters Used

ZIP: Burlington, VT 05401,
Burlington, VT 05402, Winooski, VT
05404, Burlington, VT 05406,
Burlington, VT 05408

Property Type:
Condo/Townhouse/Apt, Single
Family Residence





### Months of Inventory

Percent Change from Prior Year

The number of months it would take to exhaust active listings at the current sales rate.

ZIP: Burlington, VT 05401,

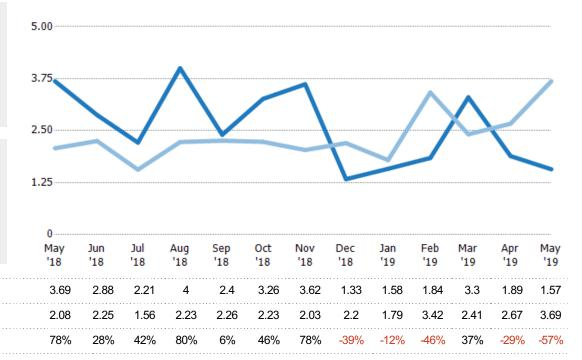
Current Year
Prior Year

Burlington, VT 05402, Winooski, VT 05404, Burlington, VT 05406, Burlington, VT 05408
Property Type:

Condo/Townhouse/Apt, Single Family Residence

Month/ Year	Months	% Chg.
May '19	1.57	-57.4%
May '18	3.69	77.5%
May '17	2.08	10.7%

Percent Change from Prior Year



Current Year

Prior Year



#### **Absorption Rate**

The percentage of inventory sold per month.

#### Filters Used

ZIP: Burlington, VT 05401, Burlington, VT 05402, Wnooski, VT 05404, Burlington, VT 05406, Burlington, VT 05408 Property Type: Condo/Townhouse/Apt, Single

Family Residence

Month/ Year	Rate	Chg.
May '19	64%	-36.5%
May '18	27%	21%
May '17	48%	-9.7%



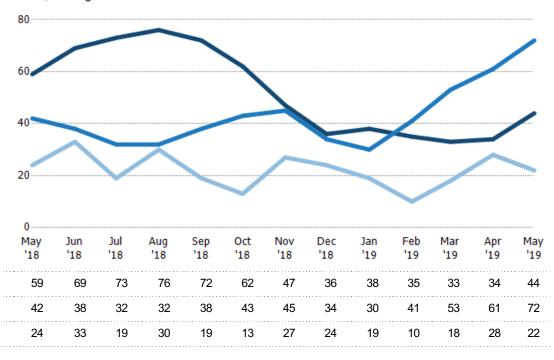
Current Year	27%	35%	45%	25%	42%	31%	28%	75%	63%	54%	30%	53%	64%
Prior Year	48%	44%	64%	45%	44%	45%	49%	45%	56%	29%	41%	38%	27%
Change from Prior Year	21%	10%	19%	20%	3%	14%	22%	-30%	-7%	-25%	11%	-15%	-37%

### Active/Pending/Sold Units

The number of residential properties that were Active, Pending and Sold each month.

Filters Used ZIP: Burlington, VT 05401, Burlington, VT 05402, Winooski, VT 05404, Burlington, VT 05406, Burlington, VT 05408 Property Type:

Condo/Townhouse/Apt, Single Family Residence



Active Pending

Sold





### **New Pending Sales**

The number of residential properties with accepted offers that were added each month.

Eilters Used

ZIP: Burlington, VT 05401,
Burlington, VT 05402, Winooski, VT
05404, Burlington, VT 05406,
Burlington, VT 05408

Property Type:
Condo/Townhouse/Apt, Single
Family Residence

Month/ Year	Count	% Chg.
May '19	33	3.1%
May '18	32	-8.6%
May '17	35	-25.7%



### New Pending Sales Volume

Percent Change from Prior Year

The sum of the sales price of residential properties with accepted offers that were added each month.

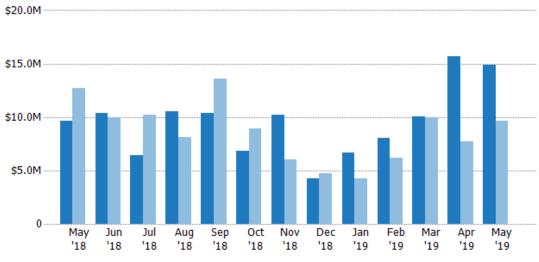
Filters Used

Current Year

Prior Year

ZIP: Burlington, VT 05401, Burlington, VT 05402, Winooski, VT 05404, Burlington, VT 05406, Burlington, VT 05408 Property Type: Condo/Townhouse/Apt, Single Family Residence

Month/ Year	Volume	% Chg.
May '19	\$14.9M	54.8%
May '18	\$9.61M	-24.3%
May '17	\$12.7M	-41.3%







#### **Pending Sales**

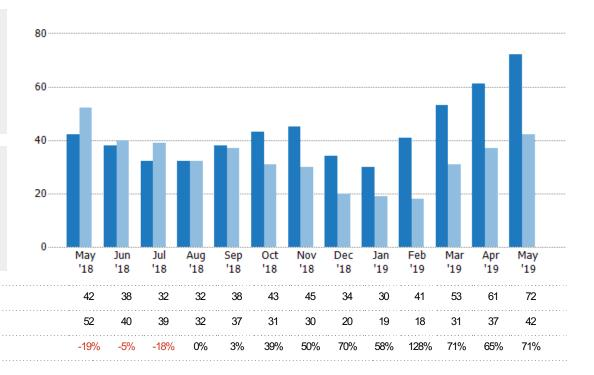
The number of residential properties with accepted offers that were available at the end each month.

Filters Used

ZIP: Burlington, VT 05401,
Burlington, VT 05402, Winooski, VT
05404, Burlington, VT 05406,
Burlington, VT 05408

Property Type:
Condo/Townhouse/Apt, Single
Family Residence

Month/ Year	Count	% Chg.
May '19	72	71.4%
May '18	42	-19.2%
May '17	52	13.5%



#### Pending Sales Volume

Percent Change from Prior Year

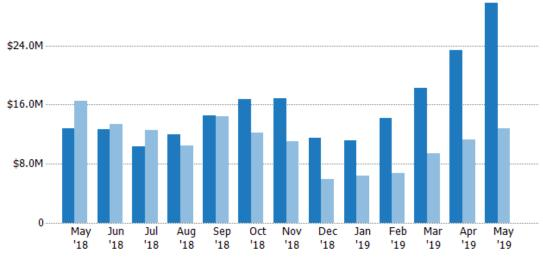
Current Year

Prior Year

The sum of the sales price of residential properties with accepted offers that were available at the end of each month.

ZIP: Burlington, VT 05401,
Burlington, VT 05402, Winooski, VT
05404, Burlington, VT 05406,
Burlington, VT 05408
Property Type:
Condo/Townhouse/Apt, Single
Family Residence

Month/ Year	Volume	% Chg.
May '19	\$29.8M	134%
May '18	\$12.7M	-22.9%
May '17	\$16.5M	9.1%









#### **Closed Sales**

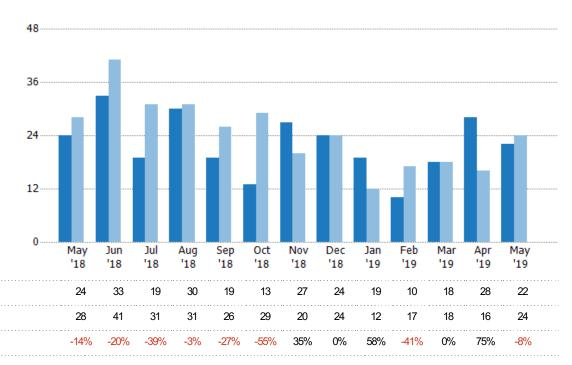
The total number of residential properties sold each month.

Filters Used

ZIP: Burlington, VT 05401,
Burlington, VT 05402, Winooski, VT
05404, Burlington, VT 05406,
Burlington, VT 05408

Property Type:
Condo/Townhouse/Apt, Single
Family Residence





#### Closed Sales Volume

Percent Change from Prior Year

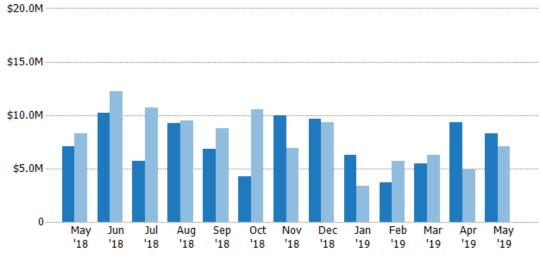
The sum of the sales price of residential properties sold each month.

Filters Used

Current Year
Prior Year

ZIP: Burlington, VT 05401, Burlington, VT 05402, Winooski, VT 05404, Burlington, VT 05406, Burlington, VT 05408 Property Type: Condo/Townhouse/Apt, Single Family Residence

Month/ Year	Volume	% Chg.
May '19	\$8.27M	17%
May '18	\$7.07M	-14.7%
May '17	\$8.29M	-76%







Family Residence

Condo/Townhouse

## Market Data Report

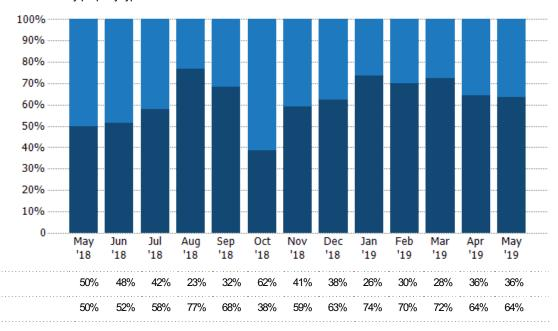
#### Closed Sales by Property Type

The percentage of residential properties sold each month by property type.

Filters Used

ZIP: Burlington, VT 05401,
Burlington, VT 05402, Wnooski, VT
05404, Burlington, VT 05406,
Burlington, VT 05408

Property Type:
Condo/Townhouse/Apt, Single



### **Average Sales Price**

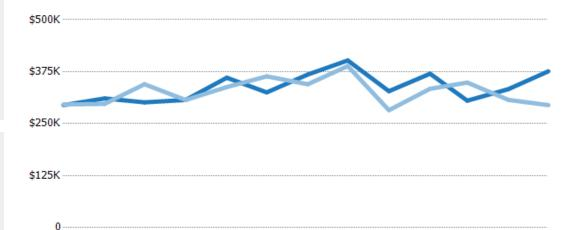
Single Family Residence

The average sales price of the residential properties sold each month.

Filters Used

ZIP: Burlington, VT 05401, Burlington, VT 05402, Winooski, VT 05404, Burlington, VT 05406, Burlington, VT 05408 Property Type: Condo/Townhouse/Apt, Single Family Residence

Month/ Year	Price	% Chg.
May '19	\$376K	27.6%
May '18	\$294K	-0.5%
May '17	\$296K	-16.1%



	'18	'18	'18	'18	'18	'18	'18	'18	'19	'19	'19	'19	'19
Current Year	\$294K	\$311K	\$301K	\$307K	\$360K	\$325K	\$368K	\$402K	\$328K	\$370K	\$305K	\$333K	\$376K
Prior Year	\$296K	\$298K	\$345K	\$307K	\$338K	\$364K	\$345K	\$388K	\$282K	\$334K	\$349K	\$307K	\$294K
Percent Change from Prior Year	-1%	4%	-13%	0%	7%	-11%	7%	3%	16%	11%	-12%	8%	28%

Aug

Sep

0ct

Nov

Dec

Jan

Feb

Mar

Apr

May

May

Jun

Jul



29%



## Market Data Report

#### Median Sales Price

The median sales price of the residential properties sold each month.

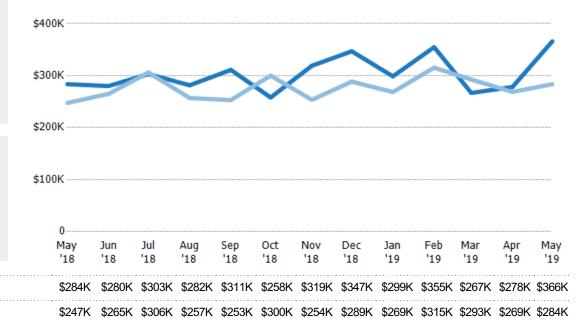
#### Filters Used

Current Year
Prior Year

ZIP: Burlington, VT 05401, Burlington, VT 05402, Wnooski, VT 05404, Burlington, VT 05406, Burlington, VT 05408 Property Type: Condo/Townhouse/Apt, Single Family Residence

Month/ Year	Price	% Chg.
May '19	\$366K	29.1%
May '18	\$284K	14.6%
May '17	\$247K	9.6%

Percent Change from Prior Year



20%

26%

### Average Sales Price vs Average Listing Price

The average sales price as a percentage of the average listing price for properties sold each month.

15%

10%

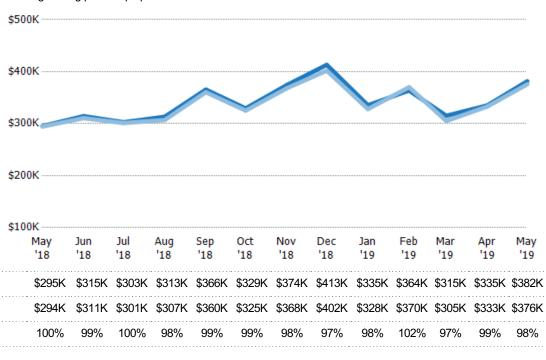
Filters Used

ZIP: Burlington, VT 05401,
Burlington, VT 05402, Winooski, VT
05404, Burlington, VT 05406,
Burlington, VT 05408

Property Type:

Avg Sales Price as a % of Avg List Price

Condo/Townhouse/Apt, Single Family Residence





Avg List Price

Avg Sales Price

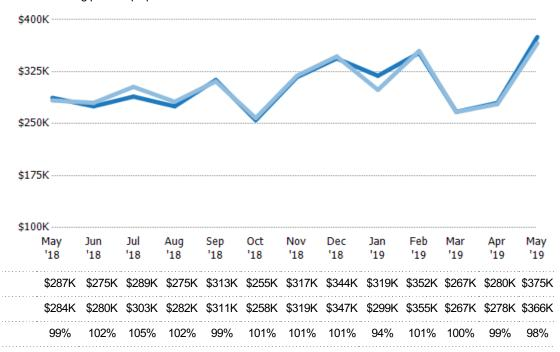


#### Median Sales Price vs Median Listing Price

The median sales price as a percentage of the median listing price for properties sold each month.



ZIP: Burlington, VT 05401, Burlington, VT 05402, Wnooski, VT 05404, Burlington, VT 05406, Burlington, VT 05408 Property Type: Condo/Townhouse/Apt, Single Family Residence



#### Average Sales Price vs Average Est Value

The average sales price as a percentage of the average AVM or RVM® valuation estimate for properties sold each month.

#### Filters Used

Median List Price

Median Sales Price

ZIP: Burlington, VT 05401, Burlington, VT 05402, Winooski, VT 05404, Burlington, VT 05406, Burlington, VT 05408 Property Type: Condo/Townhouse/Apt, Single Family Residence

Med Sales Price as a % of Med List Price





Avg Est Value

Avg Sales Price





#### Median Sales Price vs Median Est Value

The median sales price as a percent of the median AVM or RVM® valuation estimate for properties sold each month.

#### Filters Used

Family Residence

ZIP: Burlington, VT 05401, Burlington, VT 05402, Wnooski, VT 05404, Burlington, VT 05406, Burlington, VT 05408 Property Type: Condo/Townhouse/Apt, Single

