

Summary of Key Listing and Sales Metrics

A summary of the key metrics selected to be included in the report. MLS sources where licensed.

+ / -	YTD 2018	YTD 2019	+ / -	Jan 2018	Jan 2019	Key Metrics					
						Listing Activity Charts Metrics					
-1.5%	196	193	+70%	10	17	New Listing Count					
+15.9%	\$70,574,899	\$81,803,749	+183.9%	\$4,870,800	\$13,827,800	New Listing Volume					
	NA	NA	+4.4%	45	47	Active Listing Count					
	NA	NA	+38.8%	\$22,155,379	\$30,742,480	Active Listing Volume					
+26.3%	\$418,990	\$529,351	+32.9%	\$492,342	\$654,095	Average Listing Price					
+11.8%	\$319,655	\$357,274	+_	\$349,000	\$349,000	Median Listing Price					
-24.1%	109.7	83.26	-16.7%	162	135	Median Days in RPR					
+88%	5	9.4	+25.3%	7.5	9.4	Months of Inventory					
-9.4%	20%	10.64%	-2.7%	13.33%	10.64%	Absorption Rate					
						Sales Activity Charts Metrics					
+5.8%	156	165	+	10	10	New Pending Sales Count					
+27.9%	\$47,780,100	\$61,119,128	+53.7%	\$2,261,700	\$3,476,280	New Pending Sales Volume					
	NA	NA	+50%	10	15	Pending Sales Count					
	N/A	N/A	+291%	\$2,506,700	\$9,800,700	Pending Sales Volume					
-11.4%	158	140	-40%	5	3	Cloæd Sales Count					
-2.8%	\$47,013,184	\$45,708,799	-29.5%	\$1,339,500	\$944,250	Closed Sales Volume					
+9.7%	\$297,552	\$326,491	+17.5%	\$267,900	\$314,750	Average Sales Price					
+9.6%	\$234,342	\$256,919	-54.2%	\$327,500	\$150,000	Median Sales Price					

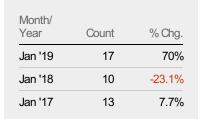


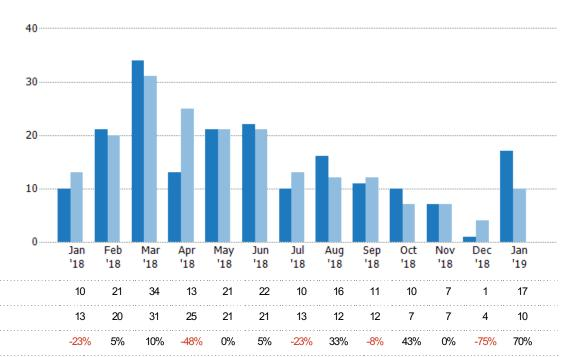


New Listings

The number of new residential listings that were added each month.







New Listing Volume

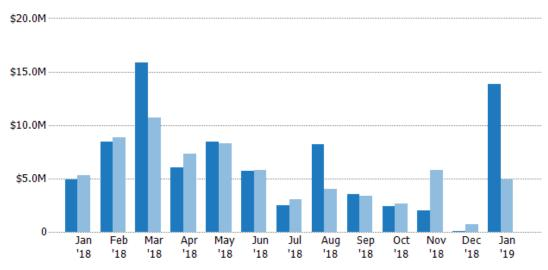
Percent Change from Prior Year

Current Year
Prior Year

The sum of the listing price of residential listings that were added each month.

Filters Used
ZIP: White River Junction, VT 05001, East Thetford, VT 05043, Norwich, VT 05055, Sharon, VT 05065
Property Type: Condo/Townhouse/Apt, Single Family Residence

Month/ Year	Volume	% Chg.
Jan '19	\$13.8M	183.9%
Jan '18	\$4.87M	-7.8%
Jan '17	\$5.28M	-14.1%





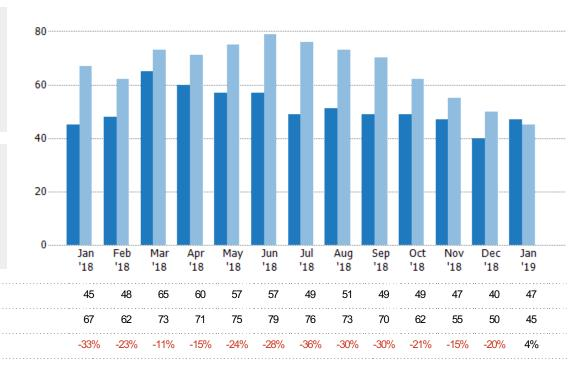


Active Listings

The number of active residential listings at the end of each month.

ZIP: White River Junction, VT 05001, East Thetford, VT 05043, Norwich, VT 05055, Sharon, VT 05065 Property Type: Condo/Townhouse/Apt, Single Family Residence

Month/ Year	Count	% Chg.
Jan '19	47	4.4%
Jan '18	45	-32.8%
Jan '17	67	6%



Active Listing Volume

Percent Change from Prior Year

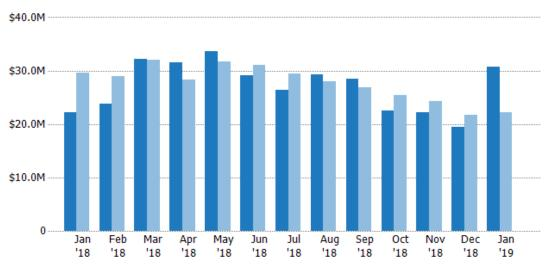
Current Year

Prior Year

The sum of the listing price of active residential listings at the end of each month.

ZIP: White River Junction, VT 05001, East Thetford, VT 05043, Norwich, VT 05055, Sharon, VT 05065 Property Type: Condo/Townhouse/Apt, Single Family Residence

Month/		
Year	Volume	% Chg.
Jan '19	\$30.7M	38.8%
Jan '18	\$22.2M	-25.3%
Jan '17	\$29.6M	-2.7%







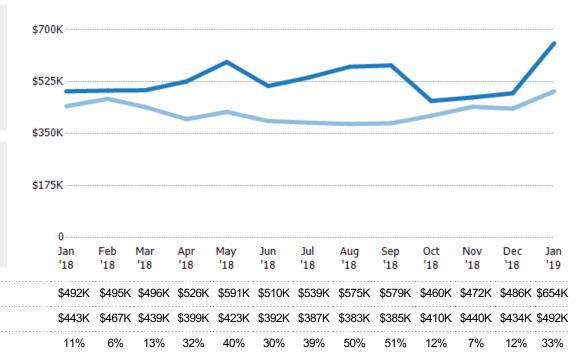
Average Listing Price

The average listing price of active residential listings at the end of each month.

ZIP: White River Junction, VT 05001, East Thetford, VT 05043, Norwich, VT 05055, Sharon, VT 05065 Property Type: Condo/Townhouse/Apt, Single

Family Residence

Month/ Year	Price	% Chg.
Jan '19	\$654K	32.9%
Jan '18	\$492K	11.3%
Jan '17	\$443K	-8.2%



Median Listing Price

Percent Change from Prior Year

Current Year

Prior Year

The median listing price of active residential listings at the end of each month.

Filters Used

ZIP: White River Junction, VT
05001, East Thetford, VT 05043,
Norwich, VT 05055, Sharon, VT
05065

Property Type:
Condo/Townhouse/Apt. Single

Condo/Townhouse/Apt, Single Family Residence

Month/ Year	Price	% Chg.
Jan '19	\$349K	0%
Jan '18	\$349K	9.4%
Jan '17	\$319K	-7.5%

Percent Change from Prior Year

\$500K												
\$375K												
\$250K												
\$125K												
0												
Jan '18	Feb '18	Mar '18	Apr '18	May '18	Jun '18	Jul '18	Aug '18	Sep '18	Oct '18	Nov '18	Dec '18	Jan '19
\$349K	\$359K	\$369K	\$374K	\$410K	\$345K	\$349K	\$349K	\$355K	\$335K	\$339K	\$344K	\$349K
\$319K	\$385K	\$325K	\$319K	\$320K	\$285K	\$278K	\$289K	\$307K	\$349K	\$344K	\$324K	\$349K
9%	-7%	14%	17%	28%	21%	26%	21%	15%	-4%	-1%	6%	0%



Current Year

Prior Year



Avg Est Value

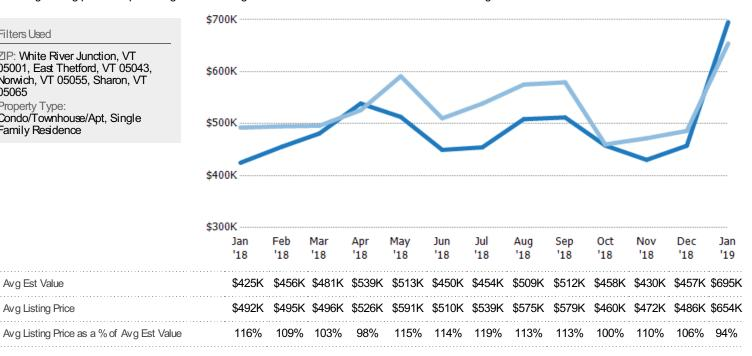
Avg Listing Price

Market Data Report

Average Listing Price vs Average Est Value

The average listing price as a percentage of the average AVM or RVM® valuation estimate for active listings each month.

Filters Used ZIP: White River Junction, VT 05001, East Thetford, VT 05043, Norwich, VT 05055, Sharon, VT 05065 Property Type: Condo/Townhouse/Apt, Single Family Residence



Median Listing Price vs Median Est Value

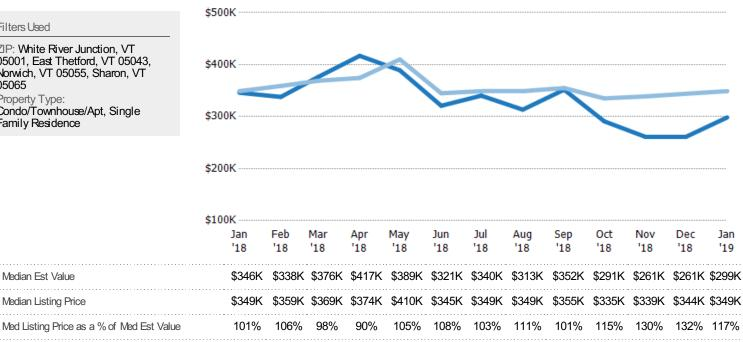
The median listing price as a percentage of the median AVM or RVM® valuation estimate for active listings each month.

Filters Used ZIP: White River Junction, VT 05001, East Thetford, VT 05043, Norwich, VT 05055, Sharon, VT 05065 Property Type: Condo/Townhouse/Apt, Single

Family Residence

Median Est Value

Median Listing Price



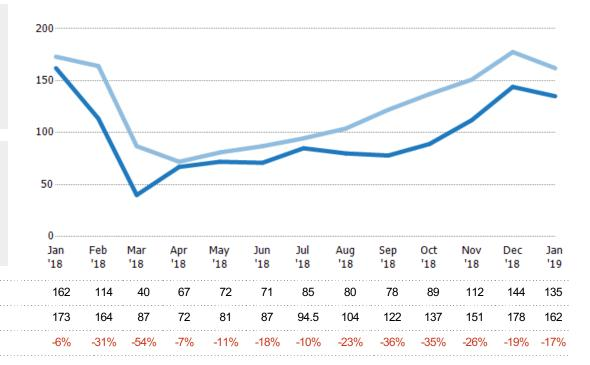


Median Days in RPR

The median number of days between when residential properties are first displayed as active listings in RPR and when accepted offers have been noted in RPR

ZIP: White River Junction, VT 05001, East Thetford, VT 05043, Norwich, VT 05055, Sharon, VT 05065 Property Type: Condo/Townhouse/Apt, Single Family Residence

Month/ Year	Days	% Chg.
Jan '19	135	-16.7%
Jan '18	162	-6.4%
Jan '17	173	4.6%



Months of Inventory

Percent Change from Prior Year

Current Year

Prior Year

The number of months it would take to exhaust active listings at the current sales rate.

40

ZIP: White River Junction, VT 05001, East Thetford, VT 05043, Norwich, VT 05055, Sharon, VT 05065 Property Type: Condo/Townhouse/Apt, Single Family Residence

Month/ Year	Months	% Chg.
Jan '19	9.4	25.3%
Jan '18	7.5	90.3%
Jan '17	3.94	125.2%

Percent Change from Prior Year

20												
0 Jan '18	Feb '18	Mar '18	Apr '18	May '18	Jun '18	Jul '18	Aug '18	Sep '18	Oct '18	Nov '18	Dec '18	Jan '19
7.5	9.6	32.5	7.5	3	6.33	1.88	4.64	2.13	4.9	3.92	5.71	9.4
3.94	6.89	9.13	8.88	5	3.43	3.04	5.21	3.33	8.86	5	8.33	7.5
90%	39%	256%	-15%	-40%	84%	-38%	-11%	-36%	-45%	-22%	-31%	25%

Current Year

Prior Year



Absorption Rate

The percentage of inventory sold per month.

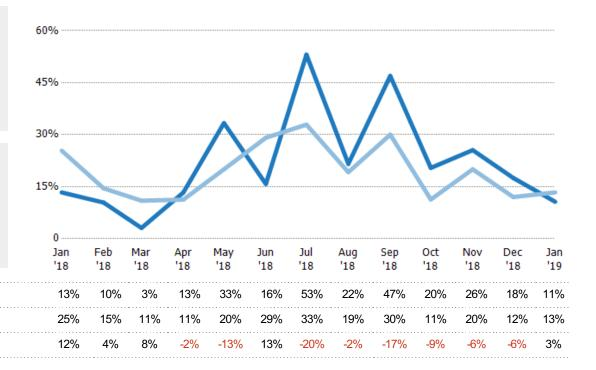
Filters Used

ZIP: White River Junction, VT 05001, East Thetford, VT 05043, Norwich, VT 05055, Sharon, VT 05065

Property Type: Condo/Townhouse/Apt, Single

Family Residence

Month/ Year	Rate	Chg.
Jan '19	11%	2.7%
Jan '18	13%	12%
Jan '17	25%	-55.6%



Active/Pending/Sold Units

The number of residential properties that were Active, Pending and Sold each month.

Filters Used

Current Year

Change from Prior Year

Prior Year

ZIP: White River Junction, VT 05001, East Thetford, VT 05043, Norwich, VT 05055, Sharon, VT 05065

Property Type:

Condo/Townhouse/Apt, Single Family Residence

		<u></u>			_						
53											
35				<u> </u>							
			_								
18								7			
0				/		\/					
	Feb '18	Mar '18	Apr '18	May '18	Jun '18	Jul '18	Aug '18	Sep '18	0ct '18	Nov '18	
0 Jan	Feb	Mar	Apr '18	May '18	Jun '18		Aug '18	Sep '18		Nov	Dec '18
Jan '18	Feb '18	Mar '18	'18	'18	'18	'18	'18	'18	'18	Nov '18	Dec '18 40

Active Pending

Sold





New Pending Sales

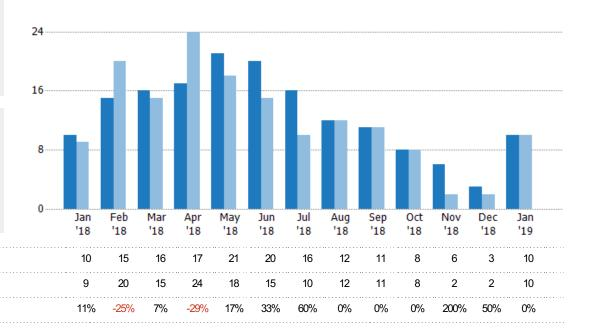
The number of residential properties with accepted offers that were added each month.

ZIP: White River Junction, VT 05001, East Thetford, VT 05043, Norwich, VT 05055, Sharon, VT 05065 Property Type: Condo/Townhouse/Apt, Single Family Residence

Month/ Year	Count	% Chg.
Jan '19	10	0%
Jan '18	10	11.1%
Jan '17	9	0%

Current Year

Prior Year



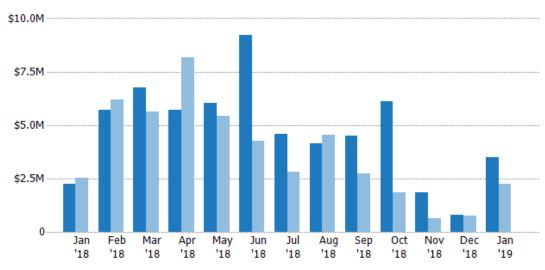
New Pending Sales Volume

Percent Change from Prior Year

The sum of the sales price of residential properties with accepted offers that were added each month.

ZIP: White River Junction, VT 05001, East Thetford, VT 05043, Norwich, VT 05055, Sharon, VT 05065 Property Type: Condo/Townhouse/Apt, Single Family Residence

Month/ Year	Volume	% Chg.
Jan '19	\$3.48M	53.7%
Jan '18	\$2.26M	-11%
Jan '17	\$2.54M	-26.5%







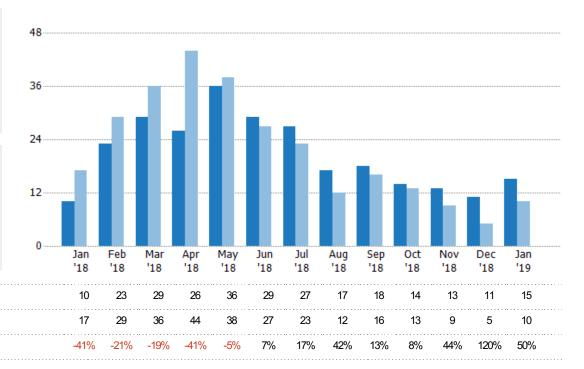


Pending Sales

The number of residential properties with accepted offers that were available at the end each month.



Month/ Year	Count	% Chg.
Jan '19	15	50%
Jan '18	10	-41.2%
Jan '17	17	-5.9%



Pending Sales Volume

Percent Change from Prior Year

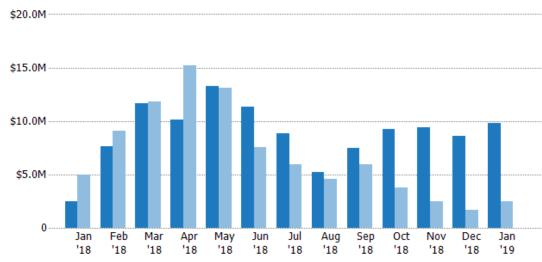
Current Year

Prior Year

The sum of the sales price of residential properties with accepted offers that were available at the end of each month.

ZIP: White River Junction, VT 05001, East Thetford, VT 05043, Norwich, VT 05055, Sharon, VT 05065 Property Type: Condo/Townhouse/Apt, Single Family Residence

Month/		
Year	Volume	% Chg.
Jan '19	\$9.8M	291%
Jan '18	\$2.51M	-49.7%
Jan '17	\$4.98M	-21.5%







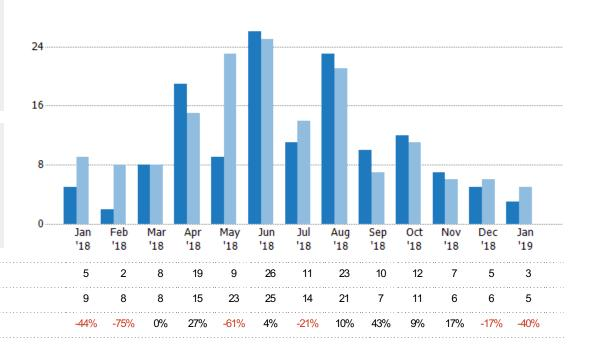


Closed Sales

The total number of residential properties sold each month.

ZIP: White River Junction, VT 05001, East Thetford, VT 05043, Norwich, VT 05055, Sharon, VT 05065 Property Type: Condo/Townhouse/Apt, Single Family Residence

Month/ Year	Count	% Chg.
Jan '19	3	-40%
Jan '18	5	-44.4%
Jan '17	9	-55.6%



Closed Sales Volume

Percent Change from Prior Year

The sum of the sales price of residential properties sold each month.

Filters Used

Current Year

Prior Year

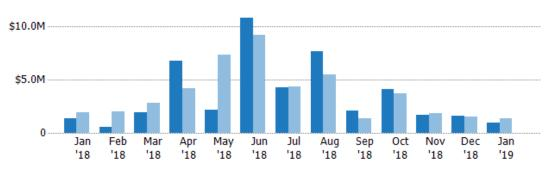
ZIP: White River Junction, VT 05001, East Thetford, VT 05043, Norwich, VT 05055, Sharon, VT 05065

Property Type:

Condo/Townhouse/Apt, Single Family Residence

Month/		
Year	Volume	% Chg.
Jan '19	\$944K	-29.5%
Jan '18	\$1.34M	-31.4%
Jan '17	\$1.95M	-53.9%









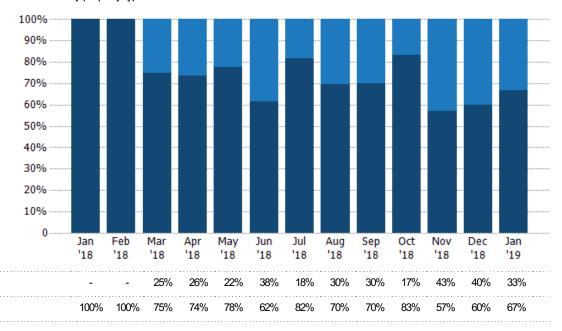
Closed Sales by Property Type

The percentage of residential properties sold each month by property type.

ZIP: White River Junction, VT 05001, East Thetford, VT 05043, Norwich, VT 05055, Sharon, VT 05065 Property Type: Condo/Townhouse/Apt, Single

Family Residence

Condo/Townhouse



Average Sales Price

Single Family Residence

The average sales price of the residential properties sold each month.

Filters Used

ZIP: White River Junction, VT 05001, East Thetford, VT 05043, Norwich, VT 05055, Sharon, VT 05065

Property Type: Condo/Townhouse/Apt, Single Family Residence

Price	% Chg.
\$315K	17.5%
\$268K	23.5%
\$217K	3.8%
	\$315K \$268K

Percent Change from Prior Year





Current Year

Prior Year



Median Sales Price

The median sales price of the residential properties sold each month.

ZIP: White River Junction, VT 05001, East Thetford, VT 05043, Norwich, VT 05055, Sharon, VT 05065 Property Type:

Condo/Townhouse/Apt, Single Family Residence

Price	% Chg.
\$150K	-54.2%
\$328K	79.7%
\$182K	28.9%
	\$150K \$328K

Percent Change from Prior Year

Current Year
Prior Year



Average Sales Price vs Average Listing Price

The average sales price as a percentage of the average listing price for properties sold each month.

Filters Used

ZIP: White River Junction, VT
05001, East Thetford, VT 05043,
Norwich, VT 05055, Sharon, VT
05065

Property Type:
Condo/Townhouse/Apt, Single
Family Residence

Avg Sales Price as a % of Avg List Price




Avg List Price

Avg Sales Price



Median Sales Price vs Median Listing Price

The median sales price as a percentage of the median listing price for properties sold each month.



Median List Price

Median Sales Price



Average Sales Price vs Average Est Value

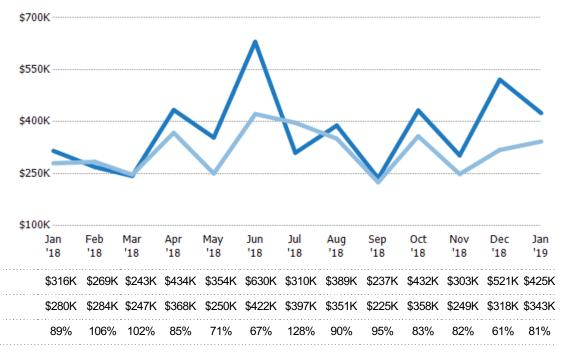
The average sales price as a percentage of the average AVM or RVM® valuation estimate for properties sold each month.

Filters Used

ZIP: White River Junction, VT
05001, East Thetford, VT 05043,
Norwich, VT 05055, Sharon, VT
05065

Property Type:
Condo/Townhouse/Apt, Single
Family Residence

Med Sales Price as a % of Med List Price





Avg Est Value

Avg Sales Price

Avg Sales Price as a % of Avg Est Value



Median Sales Price vs Median Est Value

The median sales price as a percent of the median AVM or RVM® valuation estimate for properties sold each month.

98%

106%

96%

90%

84%

40%

104%

109%

87%

69%

81%

45%

Filters Used

Median Est Value

Median Sales Price

Med Sales Price as a % of Med Est Value

ZIP: White River Junction, VT 05001, East Thetford, VT 05043, Norwich, VT 05055, Sharon, VT 05065

Property Type: Condo/Townhouse/Apt, Single Family Residence

